# Pineapple Research Station Vazhakulam

# RESEARCH AND DEVELOPMENT REPORT 2010 -11

(01.04.2010 TO 31.3.2011)

Dr. P. P. Joy



## KERALA AGRICULTURAL UNIVERSITY Pineapple Research Station

Vazhakulam, Muvattupuzha, Ernakulam District, Kerala, PIN-686 670 Tel. & Fax: 0485-2260832, E-mail: prsvazhakulam@kau.in, prsvkm@gmail.com Web: www.kau.edu/prsvkm, http://prsvkm.tripod.com

30.04.2011

SP)

## CONTENTS

Page

	Executive summary	3
A.	STATION AT A GLANCE	4
В.	DETAILED RESEARCH AND DEVELOPMENT REPORT FOR 2010-2011	6
1.	Research on pineapple	6
1.1	Plant tissue culture:	6
1.1.1	Large scale production of tissue culture plants	8
1.1.2	Measures adopted to reduce contamination	9
1.2	Selection of high quality pineapple variety for central zone of Kerala	10
1.3	Breeding for yield and quality of pineapple	11
2	Research on Passion Fruit	14
2.1	Yield and Biochemical characters of Passion fruit accessions	14
2.2	Fresh inoculation and micropropagation of passion fruit	16
3	Evaluation of fungicide Samarth (Hexaconazole 2% sc) against pineapple collar rot & other diseases	18
3.1	About Hexaconazole	18
3.2	Objective	19
3.3	Technical Programme	19
3.4	Methodology	19
3.5	Results and Discussion	20
3.6	Summary and conclusion	35
4	Micropropagation of Banana	35
5	Planting material production	37

## **Executive summary**

The Pineapple Research Station, Vazhakulam aims at developing pineapple varieties suitable for processing and table purpose, identify a superior clone of pineapple utilizing natural and induced variability. The pineapple hybrids produced in the hybridisation programme breeding for yield and quality of pineapple are evaluated. Irradiated suckers of pineapple variety Mauritius were evaluated for better fruit quality and the evaluation of the better types is continued. During last year about 2064 hybrids and 98 mutants were evaluated for yield and quality parameters. Nine hybrid lines produced fruits having weight more than 1.9 kg and TSS more than 19%. Different types found in farmers field were collected and being evaluated. Various types of passion fruit collected from southern states to identify a passion fruit variety suitable for low altitude areas in Kerala are being evaluated. Accession no. 143 had maximum rind weight, pulp weight, seed weight and juice weight followed by Accession no. 125 and 51. It had maximum TSS. It was less acidic and has a brix / acidic ratio of 16.23 and had good size and aroma.

Pest and disease problems of 30 farmers were attended to during last year. Work on detection of virus disease in pineapple is continued. Production of tissue culture pineapple is continued and tissue culture Production of passion fruit and banana is initiated. The company project entitled 'Evaluation of fungicide Samarth (Hexaconazole 2% SC) against collar rot of pineapple' sponsored by M/s. Rallis India Pvt. Ltd., Bangalore was undertaken at the Pineapple Research Station, Vazhakulam for one season during 2010-11 with a financial outlay of Rs. 1,65,450. The objective of the project was to evaluate the bioefficacy of Samarth (Hexaconazole 2% SC) against pineapple collar rot and other diseases. The results show that it is highly effective in controlling the diseases. Hexaconazole 0.5% is more efficient in disease control though it slightly affects plant growth in terms of plant height and leaf length in the early stages with no marked difference thereafter. Hexaconazole 0.4% is safest with good disease control efficiency. The management problems faced by pineapple farmers are regularly attended by visiting fields, in person, seminars, through telephones, emails etc. Extension activities are mainly done in association with the Pineapple Farmers Association. The website of the station www.kau.edu/prsvkm was updated with more relevant and useful information for the public.

Efforts are being made to standardize protocols for the micropropagation of pineapple, passion fruit and banana. Fresh inoculation of four varieties of pineapple (Mauritius, MD2, Kew and Ananas nanas) was done in MS+4BA+1NAA and obtained multiple shoots within a month. Already established cultures were subcultured in MS+4BA+1NAA for multiplication and MS+1NAA for rooting at regular time interval. The plants with enough roots were treated with 20g/l pseudomonas for 20 minutes and planted in potting mixture (Cowdung + solarised soil) for hardening. Less rooted plants were treated with 1ml NAA/l for half an hour before planting for further rooting. Leaves and nodes of the two varieties (purple and yellow) of passion fruit gave maximum response in 2NAA and 2BA respectively. Nodal explants gave faster response than leaves. Fresh inoculation of five varieties of banana (Red banana, Nendran, Robesta, Poovan and Njalipoovan) was done in MS+5BA. Elongation and bulging of the buds were observed within two weeks.

A project proposal to identify a high yielding superior quality passion fruit variety for commercial cultivation in Kerala so as to harness the full potentials of the growing situation giving maximum benefit to the growers in terms of more employment, higher incomes and better standard of living at a total cost of Rs.16.00 lakh was submitted to Kerala State Council for Science, Technology and Environment for Grant of Science Research Schemes (SRS). Another project proposal to establish a fruit processing laboratory at PRS, Vazhakulam for the efficient conversion of leftover fruits to value added products like squash, jam, syrup, etc at a total cost of Rs.19.90 lakh was submitted for approval under RKVY 2011-12. Pineapple Research Station, Vazhakulam prepared its Vision 2030 wherein it visualizes to be Fruit Crops Research Centre of Excellence (FCRCE) by 2030. The advanced research centre of excellence dreams to be the ultimate authority and provider of excellent quality technology, products and services in fruit crops through concerted research and development efforts sustained by best human resources and infrastructure development.



## A. STATION AT A GLANCE

The Pineapple Research Station at Vazhakulam was established on 2<sup>nd</sup> January 1995 to give research and development support to pineapple farmers. Since then, this research centre of the Kerala Agricultural University has been steadily growing and serving as a subvention to the pineapple growers of the state and the country as well.

#### Mission

To be the ultimate authority and provider of excellent quality technology, products and services in the pineapple sector through concerted research and development efforts sustained by best human resource and infrastructure development.

#### Our Motto: 'Quality People & Infrastructure for Quality Technology, Products & Services'

#### Profile

The centre had a humble beginning on 2.1.1995 as "Pineapple Research Station & Pest and disease Surveillance Unit" under Kerala Horticulture Development Programme (KHDP). For the construction of the office-cum-laboratory building of the station, 15 cents of land was transferred from the Revenue Department to Kerala Agricultural University on 24.6.1996. It was delinked from KHDP and became a constituent research centre of Kerala Agricultural University under central zone on 1.7.1997. The present building was occupied on 27.6.1998.

#### Location

The centre is located close to the pineapple market at Vazhakulam, 10 km east of Muvattupuzha on the Muvattupuzha - Thodupuzha road in Ernakulam District, Kerala, India. It is about 35 km from Cochin International Air port, Nedumbassery; 40 km from Aluva railway station and 60 km from the Cochin harbour.

#### Mandate

- > Give research and development support to the pineapple growers
- Provide quality technology, products and services to the pineapple sector
- Undertake basic and applied research in pineapple and other fruit crops of Kerala

#### Achievements

The station has taken up research in pineapple on various aspects like intercropping in rubber and coconut, plant spacing and density, organic and chemical fertilizer requirement etc. besides experiments on development of new varieties. Based on continuous surveillance and laboratory studies the station has identified the presence of PMWA virus in pineapple in Vazhakulam area. Based on all the findings this station has formulated the Package of Practices Recommendations for the popular variety Mauritius and included in the POP and all the technology developed are being



delivered to the pineapple growers extensively. Vazhakulam pineapple has been registered in the Geographical Indication Registry to boost the export of pineapple.

#### Facilities

*Laboratory:* Plant Tissue culture, biochemistry and pathology labs equipped with Gel documentation, ELISA Reader & washer, PCR, UV vis spectrophotometer, UV- Transilluminator, Flame photometer, Centrifuge, Microscopes, Electrophoresis, Shakers, ovens, Precision Weighing balances, Deep freezer, BOD, Laminar Air Flow, still, etc

#### Farm : Two hectares

Library : Specialised books and periodicals relevant to the sector

*Sales Centre* : For the public sale of Tissue Culture Plants, Seedlings, Rooted cuttings, Publications, etc

#### Research

The centre undertakes basic and applied research and development activities in pineapple and other fruit crops of Kerala. The research and development projects are mainly in Participatory technology development (PTD) mode and funded by various agencies as KAU, State and central governments, ICAR, SHM, NHM, etc.

#### Participatory technology development

The centre has developed scientific technology for the commercial cultivation of Kew and Mauritius varieties of pineapple, including pure cropping, intercropping in rubber and coconut plantations and in reclaimed paddy lands. Technology is developed for organic production. Tissue culture protocols for various varieties of pineapple are available. GI indication of Vazhakulam Pineapple is registered. Participatory technology process and product development in association with sister institutions, Nadukkara Agro Processing Co.Ltd. and Pineapple Farmers' Association for the stake holders is a steady and continuing process at the centre.

#### Extension

Technology transfer is effectively carried out through personal discussions, field visits, phones, emails, posts, radio, TVs, news papers, periodicals, publications, pineapple fests, seminars. trainings, etc.

#### Products

- > Tissue Culture Plants of pineapple, passion fruit and banana
- Seedlings of passion fruit
- Rooted cuttings of passion fruit
- Publications

#### Services

- Agriclinic & advisory
- ➤ Training
- Consultancy
- Quality testing
- > Project work of P.G. students of other Universities
- Large scale Tissue Culture production

## Staff

Dr. P. Joy, Associate Professor (Agronomy) & Head, +919446010905, joyppkau@gmail.com Dr. Ancy Joseph, Visiting Assoc. Professor (Horticulture) +919446276443, ancy24@rediffmail.com Ms. Ancy George, Sr. Gr. Assistant, ancy\_george@yahoo.com Daily wage contract skilled assistants and labourers

## B. DETAILED RESEARCH AND DEVELOPMENT REPORT FOR 2010-2011

## 1. Research on pineapple

## **1.1. Plant tissue culture:**

#### Objective

Fresh inoculation of explant into media and standardization of media for pineapple micropropagation. (Mauritius, MD2, Kew, *Ananas nanas*)

#### Technical programme

The plant part (Explant) taken for fresh inoculation are apical bud and lateral bud of slips, suckers and crown and leaves, surface sterilized by running tap water, treated in soap water and with 1% emisan or SAF for 20 minutes and a 50% alcohol rinse is given. For further treatment, the explant is taken into laminar air flow chamber.

In the laminar air flow chamber the explants are washed in 0.1% mercuric chloride for 4 minutes. Explants are washed thoroughly with water to remove the traces of mercuric chloride and are inoculated into media MS+4BA+1NAA, MS+2BA, MS+5BA and MS+1.5NAA+kin.

#### Results

- All the varieties give maximum response in MS+4BA+1NAA
- Initiation of shoots starts in Mauritius and Kew after one month
- For *Ananas nanas* & MD2 greening starts within 4 days and it took 3 weeks for shoot initiation

Pineapple Research Station (Kerala Agricultural University), Vazhakulam-686 670, Muvattupuzha, Ernakulam, Kerala Tel. & Fax: 0485-2260832, E-mail: prsvazhakulam@kau.in, prsvkm@gmail.com, Web: www.kau.edu/prsvkm



Hardening



Suckers (Explant)



Explant preparation



Micropropaga ted plantlets





Multiple shoot formation



Bud







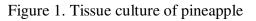
Bud in LAF



Bud in media



Inoculation of bud into media



Explant	Media used(MS)	Variety	Result
Lateral Bud	4BA+1NAA	Mauritius	-
	2BA		-
	5BA		-
	1.5NAA+kin		-
	1NAA		-
Leaf	Liquid MS	Mauritius, Amritha	-
Apical Bud	4BA+1NAA	Mauritius, Kew,	+
		MD2, Ananas nanas.	
		Amritha	
	2BA		-
	5BA		-
	1.5NAA+kin		-
	1NAA		-

Table 1. Different media used for fresh inoculation

## **1.1.1.** Large scale production of tissue culture plants

#### Objective

Large scale production of tissue culture plants (Mauritius, Kew, MD2, Ananas nanas, Amritha).

#### Technical programme

- Sub culturing the cultures in different media such as MS+4BA+1NAA for multiplication and MS+1NAA for rooting at regular time interval.
- The plants with enough roots were treated with 20g/l pseudomonas for 20 minutes and planted in potting mixture. (Cowdung + solarised soil). Less rooted plants are treated with 1ml NAA/l for half an hour before planting.

#### Amritha

Two jam bottles of Amritha cultures were collected from Regional Rice Station, Pattambi. The cultures were subcultured at regular intervals in the MS+4BA+1NAA for multiplication and MS+1NAA for rooting.



#### Results

•	MD2-Production of tissue culture plants	-13000
	Number of plants sold	-12000
•	Ananas nanas-Production of tissue culture plant	s -5000
	Number of plants sold	-2500
•	Red Banana-Production of tissue culture plants Number of plants sold Grand naine-Production of tissue culture plants	- 10 -8 -30
	Number of plants sold	- 20

#### 1.1.2 Measures adopted to reduce contamination

#### **Objective**

To reduce contamination in the tissue culture lab and ensure proper micropropagation.

#### Technical programme

- 10g of the micro flora was added to 90ml peptone broth to get the stock (10<sup>-1</sup>) and was serially diluted to get 10<sup>-2</sup>, 10<sup>-3</sup> and 10<sup>-4</sup>. 1 ml from these inoculations was cultured in nutrient agar and potato dextrose agar.
- Fungal and bacterial growths were microscopically observed by 2 methods.
  - i. Lactophenol cotton blue wet mount staining for fungi
  - ii. Gram staining for bacteria.
- Various antibiotics such as Ampicillin, Gentamycin and Cephataxine were tested in varying concentrations and observations were taken after 48 hours.

Result

Antibiotics	Concentration	Zone diameter (cm)
	used(µl/l)	
Ampicillin	30	1.0
Gentamycin	30	1.2
Cefotaxime	30	0.8
Tetracycline	30	0.8

Table 2. Antibiotic treatment

- Gentamycin is found to be most effective than the other three.
- The mycelia character and spores of the fungal specimen observed. According to the colony morphology, the contaminant is *Pencillium*.
- The bacterial contamination is found to be Gram negative and IMViC test is also performed. It could be seen that the contaminant is *Escherichia coli*.

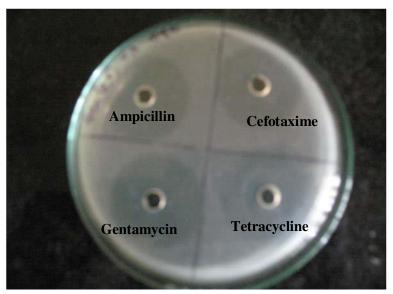


Figure 2. Antibiotic sensitivity test

## 1.2. Selection of high quality pineapple variety for central zone of Kerala

#### Objective

To select high quality pineapple variety for central zone of Kerala.

## Technical programme

- Encompasses a number of modules like survey, collection, screening, evaluation with farmers. Field experiments will be undertaken to achieve the various objectives for the projects.
  - i. Survey and collection and conservation of elite pineapples types.
  - ii. Morphological and biochemical characterization of elite pineapple types.
- iii. Identification of suitable pineapple types for cultivation.

Result

No	Accessions	Plant	Canopy	No. of	Leaf length	Leaf width
		height(cm)	spread(cm)	leaves(no)	(cm)	(cm)
1	Mauritius	69.80	94.80	36.13	64.53	04.87
2	Kew	27.37	57.40	19.80	32.93	04.11
3	MD2	36.00	63.27	22.47	40.73	04.35
4	MTS	25.00	51.80	17.13	30.80	02.89
5	Т3	24.93	57.80	17.00	32.93	04.17
6	H1	16.67	46.87	15.93	25.87	02.81
7	H2	11.27	23.47	10.93	12.67	01.77
8	H3	21.60	48.80	18.33	26.67	02.38
9	H4	25.67	54.33	27.40	28.53	03.50
10	H5	36.07	68.67	19.73	41.53	02.37
11	Amritha	25.60	49.40	14.93	30.47	02.07
	GM	29.14	56.05	19.98	33.33	03.21
	SEM	2.124	2.806	1.015	1.986	00.27
	CD(0.05)	6.267	8.277	2.995	5.859	00.81
	CV%	12.62	8.670	8.801	10.32	14.87

Table 3. Growth parameters of pineapple accessions 128 days after planting

- Mauritius recorded highest plant height, canopy spread, no. of leaves and leaf width because of the fact that the normal suckers were used as planting material.
- In all other accessions tissue culture plants were used for planting which is characterized by slow initial growth compared to normal suckers.
- Among the tissue culture plants H5 and MD2 recorded higher growth parameters.

## 1.3. Breeding for yield and quality of pineapple

#### Objective

To develop pineapple varieties suitable for processing and table purpose through hybridization.

#### Technical programme

The project was initiated in 2002. The traditional pineapple varieties of Kerala Kew and Mauritius are hybridized and F1 hybrids were planted in the field and selections were made based on favorable yield and qualitative characteristics. The suckers of superior types were subsequently planted in the field and the evaluation is being carried out continuously. Observations on fruit weight with and without crown, crown weight and TSS are being taken and the data are utilized for the selection of superior types.



#### Result

The following observations are taken and the data corresponding to superior varieties are furnished below. Nine hybrid lines produced fruits having weight more than 1.9 kg and TSS more than 19%. The evaluation is being continued.

Plant no.	Date of	Fruit + Crown	Crown wt.	Fruit wt.	TSS
	harvest	wt (g)	(g)	(g)	(%)
3353(4-18)	18/1/2010	2527.5	306.0	2221.5	20.6
932(4-37)	14/1/2010	2386.0	200.0	2186.0	19.2
2916(4-17)	20/12/2010	2734.5	598.5	2136.0	23.8
7058(4-50)	27/1/2010	3751.0	1699.5	2051.5	22.0
3796(4-19)	18/1/2010	3214.0	1167.5	2046.5	23.0
3074(4-18)	18/1/2010	2391.0	346.5	2044.5	19.6
6237(4-31)	18/1/2010	2140.0	107.5	2032.5	21.6
3125(4-29)	21/1/2010	2362.5	377.5	1985.0	19.2
461(4-42)	7/7/2010	2090.0	148.0	1942.0	19.8

Table 4. Performance of pineapple hybrid lines at PRS, Vazhakulam during 2010-11

Table 5. Yield and quality parameters of promising pineapple hybrid lines at PRS, Vazhakulam during 2010-11

Table 5.1. Yield parameters

Plant no	Date	Fruit wt	Crown	Fruit wt	Peel wt	Core wt	Juice wt
		with crown	wt	(g)	(g)	(g)	(g)
		(g)	(g)				
7173(4-54)	1/7/2011	1912.0	94.5	1817.5	267.0	267.5	858.0
M-498(4-48)	13/12/2010	1818.5	210.5	1608.0	219.0	139.5	762.0
462(4-24)	14/12/2010	1774.0	196.5	1577.5	175.0	328.0	597.0
3475(4-18	12/1/2010	1713.5	248.0	1465.5	130.5	175.5	735.0
2882(4-58)	14/12/2010	1939.0	476.0	1463.0	79.0	293.0	653.0
2571(4-27)	14/12/2010	1478.0	79.0	1399.0	117.0	133.0	754.0
2002(4-16)	13/12/2010	1520.5	130.0	1390.5	180.0	106.5	640.0
2731(4-27)	12/1/2010	1635.5	256.0	1379.5	149.5	169.0	709.0
MD2(4-52)	28/12/2010	1650.5	274.0	1376.5	97.0	137.5	582.0
2351(4-38	14/12/2010	1453.0	131.0	1322.0	200.5	90.0	472.0
MD2(4-52)	28/12/2010	1249.5	178.5	1071.0	93.0	115.0	543.0
MD2(4-54)	13/12/2010	1170.5	247.5	923.0	130.0	93.5	381.0
MD2(4-53)	28/12/2010	1034.0	298.0	736.0	115.0	59.5	324.0
2571(4-26)	1/7/2011	860.5	125.5	735.0	86.0	97.0	332.0
3320(4-41)	13/12/2010	796.0	92.0	704.0	78.0	56.5	331.5
25A(4-48)	14/12/2010	676.0	190.0	486.0	49.0	57.0	216.0
95(4-23)	1/7/2011	275.0	44.0	231.0	39.5	19.5	111.0

Plant no	Date	Tss	рН	Acidity	Ascorbic	Red	Nonred	Taste	Colour	Size	Aroma	Brix/
		(%)		(%)	acid (mg/	sugar	sugar	(0-9)	(0-9)	(0-9)	(0-9)	acidity
					100g)	(%)	(%)					
7173(4-54)	1/7/2011	18.0	3.59	0.83	51.80	4.83	12.49	6.0	6.0	7.5	4.0	21.79
M-498(4-48)	13/12/2010	20.4	3.56	0.80	49.25	5.02	10.75	7.0	6.0	7.0	7.0	25.63
462(4-24)	14/12/2010	18.4	3.47	0.68	46.75	5.27	9.31	6.5	7.0	7.0	6.0	27.06
3475(4-18	12/1/2010	20.4	3.52	0.71	47.71	5.06	9.61	6.0	7.0	6.5	6.0	28.65
2882(4-58)	14/12/2010	23.0	3.50	0.93	50.02	5.09	10.49	8.5	6.0	7.0	6.0	24.63
2571(4-27)	14/12/2010	23.8	3.49	0.95	51.79	4.88	11.79	8.5	7.0	6.0	6.0	24.97
2002(4-16)	13/12/2010	15.8	3.55	0.72	51.02	4.65	10.12	4.0	6.5	6.0	6.5	22.07
2731(4-27)	12/1/2010	20.8	3.56	0.68	49.90	5.10	9.25	6.0	7.0	6.0	6.0	30.81
MD2(4-52)	28/12/2010	21.8	3.56	0.93	48.89	4.57	10.36	7.5	7.0	6.0	6.0	23.57
2351(4-38	14/12/2010	18.0	3.50	0.73	52.65	4.84	10.09	6.0	6.0	6.0	6.0	24.73
MD2(4-52)	28/12/2010	20.8	3.50	0.85	50.77	4.56	12.42	7.0	7.0	5.5	6.0	24.38
MD2(4-54)	13/12/2010	22.4	3.50	0.92	51.24	4.39	9.82	8.0	7.0	5.5	6.0	24.45
MD2(4-53)	28/12/2010	23.2	3.52	0.89	49.76	4.32	11.69	8.5	7.0	5.0	6.0	26.07
2571(4-26)	1/7/2011	23.0	3.59	0.95	51.78	4.89	11.68	8.5	7.0	4.0	6.0	24.29
3320(4-41)	13/12/2010	21.8	3.22	0.84	48.14	4.78	11.84	7.5	6.0	4.0	6.0	26.11
25A(4-48)	14/12/2010	19.6	3.39	0.70	47.82	4.61	11.65	7.0	6.0	4.0	7.0	28.20
95(4-23)	1/7/2011	21.8	3.66	0.88	48.98	5.20	10.72	7.5	5.0	3.0	4.0	24.72

Table 5.2. Quality parameters

Table 6. Yield and quality parameters of MD2 pineapple at PRS, Vazhakulam during 2010-11

plant no	Fruit	Crown	Fruit	Peel	Core	Juice	Tss	рΗ	Acidity	Ascorbi	Red	Nonre	Taste	Colour	Size	Aroma	Brix/
	wt	wt	wt	wt	wt	wt	(%)		(%)	c acid	sugar	d sugar	(0-9)	(0-9)	(0-9)	(0-9)	acidity
	with	(g)	(g)	(g)	(g)	(g)				(mg/	(%)	(%)					
	crown									100g)							
	(g)																
MD2(4-52)	1650.5	274.0	1376.5	97.0	137.5	582.0	21.8	3.56	0.93	48.89	4.57	10.36	7.5	7.0	6.0	6.0	23.57
MD2(4-52)	1249.5	178.5	1071.0	93.0	115.0	543.0	20.8	3.50	0.85	50.77	4.56	12.42	7.0	7.0	5.5	6.0	24.38
MD2(4-54)	1170.5	247.5	923.0	130.0	93.5	381.0	22.4	3.50	0.92	51.24	4.39	9.82	8.0	7.0	5.5	6.0	24.45
MD2(4-53)	1034.0	298.0	736.0	115.0	59.5	324.0	23.2	3.52	0.89	49.76	4.32	11.69	8.5	7.0	5.0	6.0	26.07



MD<sub>2</sub> Whole fruit



MD<sub>2</sub> Longitudinally cut



MD<sub>2</sub> longitudinally and Transversely cut

Figure 3. Pineapple variety MD2 with less peel and core and more of pulp.

## 2 Research on Passion Fruit

## 2.1 Yield and Biochemical characters of Passion fruit accessions

#### Objective

To select a passion fruit variety suitable for the plains of Kerala state.

#### Technical programme

The project was started in the year 2003, as a collaborative project with NAPCL, Nadukara. It was continued for 3 years as collaborative project and later it was taken up as a KAU project. Passion fruit accessions were collected from different parts of Kerala and various locations outside the state also. Yellow, purple and giant types are available in the collections. The accessions were evaluated continuously all the years and the plants are in a declining stage now. During the year 2010-11, 11 plants, set fruits and they were evaluated for yield, biochemical and qualitative characters.



#### Result

Data of passion fruit accessions of 2010-11 are furnished below.

Plant no	Date	Wt of fruit	No of	Rind Wt	Pulp Wt	Seed Wt	Juice Wt
		(g)	fruits( no)	(g)	(g)	(g)	(g)
125	21-Aug-10	1053	15	583.5	372.5	43.0	273.5
142	26-Aug-10	258.5	3	090.5	163	15.5	101.0
136	3-Oct-10	289.0	3	102.0	186	11.5	099.5
143	4-Oct-10	691.5	7	239.0	439	39.0	224.0
111	6-Oct-10	238.0	3	143.0	74	07.5	046.5
134	14-Oct-10	480.0	4	167.0	298	19.5	148.0
51	14-Oct-10	613.0	9	334.0	312.5	29.5	152.5
88	16-Oct-10	320.5	3	167.0	151	15.0	075.0
31	17-Oct-10	295.0	3	132.0	161.5	10.5	090.0
182	17-Oct-10	271.0	3	103.0	111.5	15.0	059.5
35	6-Nov-10	293.5	4	135.5	153	12.0	099.5

Table 7. Yield characters of passion fruit accessions

• Accession no. 143 has maximum rind weight, pulp weight, seed weight and juice weight Followed by accession no. 125 and 51.

Plant no	Date	TSS (%)	Ph	Acidity	Ascorbic	Red sugar	Brix/ Acidity
				(%)	Acid (%)	(%)	
125	21-Aug-10	22.5	3.17	02.72	35.39	08.23	8.272
142	26-Aug-10	23.4	3.2	01.78	20.89	07.36	13.14
136	3-Oct-10	24.0	3.18	01.86	27.72	06.63	12.84
143	4-Oct-10	24.5	3.25	01.51	24.50	10.75	16.22
111	6-Oct-10	21.0	3.08	02.56	36.36	10.86	08.20
134	14-Oct-10	24.2	3.50	02.82	24.28	10.41	08.58
51	14-Oct-10	23.2	3.25	03.50	25.50	09.09	06.62
88	16-Oct-10	23.6	3.02	01.36	17.94	10.41	17.35
31	17-Oct-10	22.8	3.05	03.32	21.58	11.11	06.86
182	17-Oct-10	23.6	3.06	10.22	18.67	07.68	02.30
35	6-Nov-10	23.6	3.02	3.174	21.18	08.06	07.43

Table 8. Biochemical characters of passion fruit accessions

- Accession 143 has maximum TSS and pH. It is less acidic and has a brix/acidic ratio of 16.23.
- Accession 88 is found to be less acidic and accession 111 has maximum ascorbic acid.

Plant no	Date	Taste	Colour	Size	Aroma
125	21-Aug-10	3.0	4.75	5.0	5.25
142	26-Aug-10	3.0	5.0	5.0	6.0
136	3-Oct-10	3.0	5.0	5.0	5.0
143	4-Oct-10	4.0	4.5	6.5	5.5
111	6-Oct-10	2.0	6.0	4.0	5.0
134	14-Oct-10	3.0	5.0	7.0	6.0
51	14-Oct-10	2.0	4.5	5.0	5.0
88	16-Oct-10	3.0	7.0	6.0	5.0
31	17-Oct-10	3.0	5.0	5.0	5.0
182	17-Oct-10	3.0	4.0	6.0	5.0
35	6-Nov-10	3.0	5.0	6.0	4.0

- According to the score value accession no. 143 has maximum size of 4. It has good size and aroma.
- Accession no. 88 and 134 has maximum colour and size respectively. Accession no. 134 has good aroma.

## 2.2 Fresh inoculation and micropropagation of passion fruit.

#### Objective

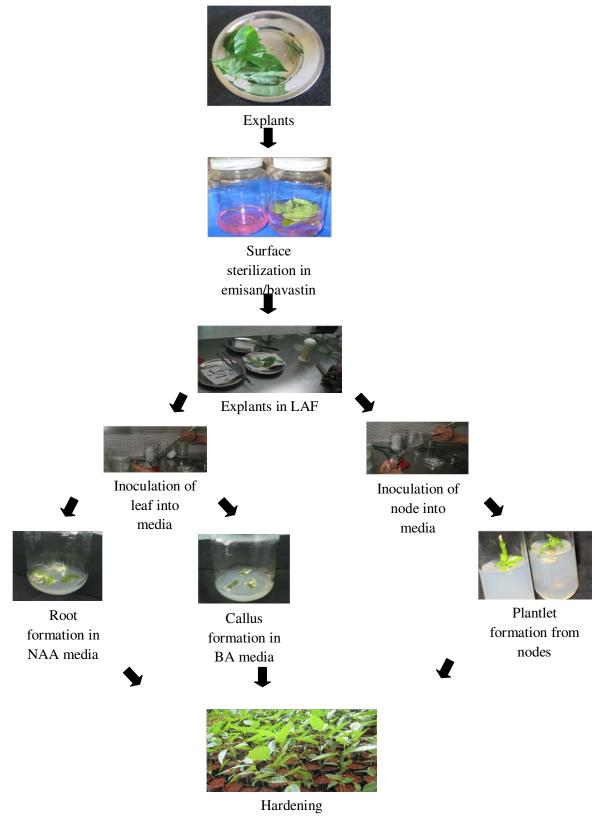
To inoculate yellow and purple varieties of passion fruit into media and micropropagate them.

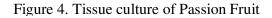
#### Technical programme

The plant part (Explant) taken for fresh inoculation are leaves and nodes. The explants are surface sterilized by running tap water, treated in soap water and with 1% emisan for 20 minutes and a 50% alcohol wipe is given. For further treatment, the explants are taken into laminar air flow chamber.

In the laminar air flow chamber the explants are washed in 1.2% and 1% mercuric chloride for 4 and 6 minutes respectively. Explants are washed thoroughly with water to remove the traces of mercuric chloride and are inoculated into media.







#### Result

- Leaves of the two varieties give maximum response in 2NAA and node give response in 2BA
- Nodal explants give faster response than leaves.

Explant	Variety	Media (MS)	Observation
Leaves	Purple & Yellow	2NAA	+
		2BA	+
		1.5NAA+1kinetin	_
Nodes	Purple & Yellow	2NAA	_
		2BA	+
		1.5NAA+1kinetin	_

#### Table 10. Different medium used for fresh inoculation

# 3. Evaluation of fungicide Samarth (Hexaconazole 2% sc) against pineapple collar rot & other diseases.

#### **3.1.** About Hexaconazole

IUPAC name: (RS)-2-(2, 4-dichlorophenyl)-1-(1H-1,2,4-triazol-1-yl) hexan-2-ol

Hexaconazole is an effective fungicide, recently introduced in India for controlling blister blight. It inhibits ergo sterol biosynthesis (steroid demethylation inhibitor).

Mode of action: Systemic fungicide with protective and curative action

Uses : Controls many fungi, particularly Ascomycetes and Basidiomycetes, e.g. *Podosphaera leucotricha* and *Venturia inaequalis* on apples, *Guignardia bidwellii* and *Uncinula necator* on vines, *Hemileia vastatrix* on coffee, and *Cercospora* spp. on peanuts. It is also used on bananas, cucurbits, peppers and other crops.

Formulation: OL; SC; SG.

Selected trade names: 'Anvil' (fruit) (Syngenta); 'Planete' (cereals) (Syngenta); 'Contaf', 'Samarth' (Rallis);

Mixtures: 'Columbia' (+ fenpropidin) (Syngenta)

Other tradenames: 'Proseed' (Syngenta); 'Bullet 5' (Agro Chemicals); 'Canvil' (Vapco)

Mixtures: 'Lynx' (+ chlorothalonil) (Syngenta); 'Sirius' (+ chlorothalonil) (Syngenta)

## 3.2. Objective

To evaluate the bioefficacy of Samarth (Hexaconazole 2% SC) against pineapple collar rot and other diseases.

## **3.3. Technical Programme**

Treatments:

- 1. Control
- 2. Samarth (Hexaconazole 2% sc) at 4 ml/l
- 3. Samarth (Hexaconazole 2% sc) at 5 ml/l
- 4. Mancozeb 75% WP at 2 g/l

Number of replications: five

Number of applications: three

Time of application: first application coincided with the initiation of the disease and the subsequent sprays depending on the level of disease incidence

Method of application: soil drenching and foliar spray.

Spray volume: 500l/ha

Observations: percent disease index/percent disease control

Phytotoxicity: observations on leaf injury, wilting, vein clearing, necrosis, epinasty and hyponasty at 3, 7 and 15 days after application

## 3.4. Methodology

Potting mixture was filled in twenty trays. The trays were arranged as four sections which include two treatments of Hexaconazole with concentrations 0.4% and 0.5%, Mancozeb 0.2% and control. Tissue culture plants of pineapple variety MD2 and Nanas were selected for the experiment. Among each set one tray was Nanas and the remaining four were MD2.

The fungicides were applied in recommended dosage in all the trays except the control. To check the phytotoxic effect of fungicide observations on various parameters like leaf injury, wilting, vein

Pineapple Research Station (Kerala Agricultural University), Vazhakulam-686 670, Muvattupuzha, Ernakulam, Kerala Tel. & Fax: 0485-2260832, E-mail: prsvazhakulam@kau.in, prsvkm@gmail.com, Web: www.kau.edu/prsvkm

clearing, necrosis, epinasty and hyponasty were taken on 3, 7 and 15 days after the spraying. To enhance growth, urea and wood ash spray had been given weekly. The plants showed symptoms of disease after one month and hence started second spraying. Observations carried out on every 3, 7 and 15 days.

As the fungicide supposed to have an effect on growth of the plants various growth factors such as plant length, canopy spread, number of leaves, leaf length and leaf width were observed at three months interval.

Before the start of third spraying of fungicides, a water extract of infected plants had been given to induce maximum disease incidence. The third spraying was done on the infected plants and the observations were taken on a regular basis.

## 3.5. Results and Discussion

Fungicide treatment spaying was carried out three times on 09/07/2010, 26/08/10 and 04/03/11

## First spraying (09/07/2010)

#### *Third day (12/07/2010)*

Treatment	Disease	Leaf	Wilting	Vein	Nec	rosis	Epin	Нуро	Disease
	index (%)	injury		clearing			asty	nasty	control (%)
					Score values	Log values			
1. Control	38.60	0	0	0	0	0	0	0	9.60
2. Hexaconazole 0.4%	45.60	0	0	0	0.24	0.07	0	0	19.80
3. Hexaconazole 0.5%	40.80	0	0	0	0.32	0.08	0	0	30.00
4. Mancozeb 0.2%	43.80	0	0	0	0.30	0.08	0	0	30.00
GM	42.20	_	_	_	0.22	0.06	-	_	22.35
SEm	1.328	_	_	_	0.147	0.039	_	_	1.706
CD(0.05)	4.098	_	_	_	ns	ns	_	_	5.258

Table 11. Disease index at first spraying, phytotoxicity scores (0-9) and disease control of pineapple three days after first fungicide application



The disease index at the time of first spraying varied with the treatments at 5% level of significance. The disease index was the highest in the plot of Hexaconazole 0.4 % which was on par with Mancozeb, 0.2%. The disease incidence was lowest in control plot.

There were no significant variations in the toxicity symptoms recorded in different fungicide treatments three days after application.

The disease control on the third day of first spray significantly varied with the treatments. The disease control was 30% in Hexaconazole 0.5% and Mancozeb 0.2% which were significantly superior to Hexaconazole 0.4% and control.

Seventh day (16/07/2010)

Treatment	Leaf injury	Wil	ting	Vein clearing		Necrosis		Epin asty	Hypo nasty	Disease control (%)
		Score values	Log values	Score values	Log values	Score values	Log values			
1. Control	0	0	0	0.02	0.01	0.03	0.10	0	0	13.40
2. Hexaconazole 0.4%	0	0.30	2.35	0	0	0.32	0.08	0	0	65.40
3. Hexaconazole 0.5%	0	0	0.0	0.16	0.05	0.62	0.16	0	0	55.00
4. Mancozeb 0.2%	0	0.10	0.81	0.06	0.02	0.40	0.11	0	0	54.60
GM	_	0.10	0.79	0.06	0.02	0.42	0.11	-	_	49.60
SEm	_	0.094	0.655	0.089	0.030	0.122	0.035	_	_	2.498
CD(0.05)	_	ns	ns	ns	ns	ns	ns	_	_	7.696

Table 12. Phytotoxicity scores (0-9) and disease control of pineapple seven days after first fungicide application

The disease control on the seventh day of first spray significantly varied with the treatments. Hexaconazole 0.4% recorded the highest disease control followed by 0.5% which were on par and significantly superior to Mancozeb 0.2% and control.

There were no significant variations in the toxicity symptoms recorded in different fungicide treatments seven days after application.




## *Fifteenth day (22/07/2010)*

Treatment	Leaf	f injury Wilting		Vein clearing		Necrosis		Epin asty	Hypo nasty	Disease control (%)	
	Score values	Log values	Score values	Log values	Score values	Log values	Score values	Log values			
1. Control	0.06	0.02	0	0	0.06	0.02	0.50	0.13	0	0	21.00
2. Hexaconazole 0.4%	0	0	0.48	0.15	0	0	0.50	0.11	0	0	80.00
3. Hexaconazole 0.5%	0	0	0.06	0.02	0.20	0.06	0.92	0.21	0	0	83.00
4. Mancozeb 0.2%	0.06	0.02	0.36	0.13	0.10	0.04	0.64	0.15	0	0	76.20
GM	0.03	0.01	0.23	0.08	0.09	0.03	0.64	0.15	_	_	65.05
SEm	0.035	0.013	0.127	0.039	0.137	0.039	0.161	0.044	_	_	2.829
CD(0.05)	ns	ns	ns	ns	ns	ns	ns	ns	_	_	8.716

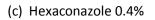
# Table 13. Phytotoxicity scores (0-9) and disease control of pineapple fifteen days after first fungicide application

There were no significant variations in the toxicity symptoms recorded in different fungicide treatments fifteen days after fungicide application.

The disease control on the fifteenth day of first spray significantly varied with the treatments. All the fungicide treatments recorded very good disease control and they were on par but superior to the control in disease control efficiency.







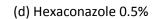


Figure 5. First spraying: (a) control, (b) necrosis, wilting and slight amount of vein clearing and leaf injury in Mancozeb 0.2%, (c) necrosis and wilting in Hexaconazole 0.4% (d) vein clearing, necrosis and slight wilting in Hexaconazole 0.5%

## Second spraying (26/08/2010)

## *Third day (30/08/2010)*

Table 14. Disease index at second spraying, phytotoxicity scores (0-9) and disease control of pineapple three days after second fungicide application

Treatment	Disease index (%)	Leaf injury	Wil	Wilting		Vein clearing		rosis	Epin asty	Hypo nasty	Disease control (%)
			Score values	Log values	Score values	Log values	Score values	Log values			
1. Control	37.00	0	0.06	0.02	0	0	0.66	0.15	0	0	9.80
2. Hexaconazole 0.4%	38.80	0	0.12	0.05	0	0	0.34	0.10	0	0	25.20
3. Hexaconazole 0.5%	35.00	0	0.06	0.02	0.24	0.07	0.74	0.19	0	0	28.00
4. Mancozeb 0.2%	36.60	0	0.12	0.04	0.10	0.04	0.60	0.14	0	0	24.40
GM	36.85	-	0.09	0.03	0.09	0.03	0.59	0.15	_	_	21.85
SEm	3.343	_	0.07	0.025	0.135	0.400	0.127	0.027	_	-	2.198
CD(0.05)	_	_	ns	ns	ns	ns	ns	ns	_	_	6.774

The disease index at the time of second spray was relatively low with mean of 36.85% without any significant variations among themselves.

There were no significant variations in the toxicity symptoms recorded in different fungicide treatments three days after application.

The disease control on the third day of second spray varied significantly with the treatments. All the fungicide treatments recorded fair degree of disease control and they were on par but superior to the control in disease control efficiency.

#### Seventh day (04/09/2010)

Treatment	Leaf injury	Wilting			Vein clearing		Necrosis		Hypo nasty	Disease control
					-					(%)
		Score values	Log values	Score values	Log values	Score values	Log values			
1. Control	0	0.06	0.02	0	0	0.72	0.18	0	0	13.40
2. Hexaconazole 0.4%	0	0.10	0.04	0	0	0.54	0.14	0	0	37.60
3. Hexaconazole 0.5%	0	0.06	0.02	0.30	0.09	0.72	0.20	0	0	52.60
4. Mancozeb 0.2%	0	0.10	0.04	0.14	0.05	0.54	0.14	0	0	47.00
GM	_	0.08	0.03	0.11	0.03	0.63	0.16	_	_	37.65
SEm	_	0.075	0.028	0.136	0.400	0.083	0.026	_	_	1.8759
CD(0.05)	_	ns	ns	ns	ns	ns	ns	_	_	5.727

Table 15. Phytotoxicity scores (0-9) and disease control of pineapple seven days after second fungicide application

There were no significant variations in the toxicity symptoms recorded in different fungicide treatments seven days after application.

The disease control on the seventh day of second spray varied significantly with the treatments. All the fungicide treatments recorded relatively good disease control and they were superior to the control in disease control efficiency. Hexaconazole 0.5% recorded the highest disease control followed by Mancozeb 0.2% which were on par and superior to the other treatments.


#### *Fifteenth day (09/09/2010)*

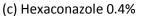
Treatment	Leaf injury	Wilting		Vein clearing		Necrosis		Epin asty	Hypo nasty	Disease control
					_			-	_	(%)
		Score values	Log values	Score values	Log values	Score values	Log values			
1. Control	0	0	0	0	0	0.76	0.18	0	0	27.00
2. Hexaconazole 0.4%	0	0.08	0.03	0.04	0.02	0.30	0.10	0	0	75.00
3. Hexaconazole 0.5%	0	0.06	0.02	0	0	0.56	0.16	0	0	83.00
4. Mancozeb 0.2%	0	0.08	0.03	0.14	0.05	0.48	0.12	0	0	79.60
GM	_	0.06	0.02	0.05	0.02	0.53	0.14	_	_	66.30
SEm	_	0.048	0.019	0.074	0.025	0.181	0.181	_	_	2.400
CD(0.05)	_	ns	ns	ns	ns	ns	0.037	_	_	7.396

Table 16. Phytotoxicity scores (0-9) and disease control of pineapple fifteen days after second fungicide application

There were no significant variations in the toxicity symptoms recorded in different fungicide treatments fifteen days after fungicide application.

The disease control on fifteenth day on the second spray significantly varied with the treatments. Hexaconazole 0.5% recorded the maximum disease control followed by Mancozeb 0.2% which were on par. All these fungicide treatments recorded very good disease control and they were superior to the control.





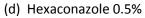


Figure 6. Second spraying: (a) control, (b) necrosis, slight wilting and vein clearing in Mancozeb 0.2% (c) necrosis and slight wilting in Hexaconazole 0.4%
(d) necrosis, vein clearing and slight wilting in Hexaconazole 0.5%.



(a) control



(b) Mancozeb 0.2%



(c) Hexaconazole 0.4%



(d) Hexaconazole 0.5%

Figure 7. Pineapple plants sprayed with water extract of fungal infected plants to induce maximum disease incidence

## Third spraying (04/03/2011)

#### Third day (07/03/2011)

Treatment	Disease	Leaf	injury	Wil	ting	Vein	Nec	rosis	Epin	Нуро	Disease
	index					clear			asty	nasty	control
	(%)					ing					(%)
		Score	Log	Score	Log		Score	Log			
		values	values	values	values		values	values			
1. Control	81.00	0.98	0.28	0.50	0.17	0	0	0	0	0	11.60
2. Hexaconazole 0.4%	74.60	1.64	0.39	0.78	0.23	0	0.14	0.05	0	0	47.60
3. Hexaconazole 0.5%	68.60	1.16	0.30	0.78	0.24	0	0	0	0	0	54.00
4. Mancozeb 0.2%	64.80	0.78	0.24	0.58	0.19	0	0	0	0	0	44.00
GM	72.25	1.14	0.30	0.66	0.21	-	0.04	0.01	Ι	-	39.30
SEm	1.942	0.208	0.047	0.170	0.043	-	0.044	0.016	_	-	1.665
CD(0.05)	5.983	ns	ns	ns	ns	_	ns	ns	_	_	5.128

Table 17. Disease index at third spraying, phytotoxicity scores (0-9) and disease control of pineapple three days after third fungicide application

The disease index at the time of third spray varied significantly with the treatments. The disease incidence was the highest in the control followed by Hexaconazole 0.4%. Disease index was significantly lower in Mancozeb 0.2% and Hexaconazole 0.5%.

There were no significant variations in the toxicity symptoms recorded in different fungicide treatments three days after application.

The disease control on the third day of third spray significantly varied with the treatments. All the fungicides recorded fairly good disease control and they were all superior to the control. Hexaconazole 0.5% recorded the highest disease control which was significantly superior to the rest of the treatments.

#### Seventh day (11/03/2011)

Treatment	Leaf	injury	Wi	lting	Vein	Nec	rosis	Epin	Hypon	Disease
					clear			asty	asty	control
					ing		-			(%)
	Score	Log	Score	Log		Score	Log			
	values	values	values	values		values	values			
1. Control	1.50	0.35	0.60	0.19	0	0	0	0	0	15.20
2. Hexaconazole 0.4%	1.26	0.33	0.56	0.18	0	0	0	0	0	78.20
3. Hexaconazole 0.5%	0.90	0.26	0.60	0.19	0	0.42	0.14	0	0	85.00
4. Mancozeb 0.2%	0.62	0.21	0.30	0.11	0	0.14	0.05	0	0	75.00
GM	1.07	0.28	0.52	0.17	-	0.14	0.05	-	—	63.35
SEm	0.281	0.046	0.111	0.031	_	0.121	0.038	_	_	1.164
CD(0.05)	ns	ns	ns	ns	_	ns	ns	_	_	3.587

Table 18. Phytotoxicity scores (0-9) and disease control of pineapple seven days after third fungicide application

There were no significant variations in the toxicity symptoms recorded in different fungicide treatments seven days after application.

The disease control on the seventh day of the third spray significantly varied with the treatments. All the fungicides recorded very good disease control and they were all superior to the control. Hexaconazole 0.5% recorded the highest disease control which was significantly superior to the rest of the treatments. Hexaconazole 0.4% and Mancozeb 0.2% were statistically on par in their disease controlling efficiency.


## *Fifteenth day (19/03/2011)*

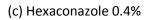
Treatment	Leaf i	njury	Wil	ting	Vein	Necro	Epina	Нуро	Disease
					clear	sis	sty	nasty	control
		-			ing				(%)
	Score	Log	Score	Log					
	values	values	values	values					
1. Control	0.98	0.27	0.42	0.13	0	0	0	0	23.40
2. Hexaconazole 0.4%	0.82	0.24	0.46	0.15	0	0	0	0	89.40
3. Hexaconazole 0.5%	0.52	0.17	0.38	0.12	0	0	0	0	91.40
4. Mancozeb 0.2%	0.56	0.19	0.50	0.17	0	0	0	0	87.40
GM	0.72	0.22	0.44	0.14	_	_	_	_	72.90
SEm	0.152	0.041	0.220	0.063	_	—	_	_	1.653
CD(0.05)	ns	ns	ns	ns	_	_	_	_	5.094

Table 19. Phytotoxicity scores (0-9) and disease control of pineapple fifteen days after third fungicide application

There were no significant variations in the toxicity symptoms recorded in different fungicide treatments fifteen days after application

The disease control on the fifteenth day of the third spray significantly varied with the treatments. All the fungicide treatments showed very good disease control and they were all on par and superior to the control in their disease control efficiency.





(d) Hexaconazole 0.5%

Figure 8. Third spraying: (a) control, (b) leaf injury and slight wilting in Mancozeb 0.2%(c) leaf injury and very low wilting in Hexaconazole 0.4%, (d) leaf injury and wilting in Hexaconazole 0.5%.

## Effect on growth of pineapple

Treatment	Plant height	Canopy	Number of	Leaf length	Leaf width
	(cm)	spread	leaves	(cm)	(cm)
		(cm)			
1. Control	13.15	18.30	10.00	12.28	1.19
2. Hexaconazole	13.78	20.30	11.58	13.38	1.38
0.4%	11.00	16.04	10.02	10.56	1.07
3. Hexaconazole 0.5%	11.09	16.94	10.02	10.56	1.27
4. Mancozeb 0.2%	11.40	18.47	11.24	10.88	1.35
GM	12.36	18.50	10.71	11.78	1.30
SEm	0.502	0.771	0.648	0.652	0.054
CD(0.05)	1.546	ns	ns	2.009	ns

Table 20. Growth parameters of tissue culture pineapple four months after planting (11/11/2010)

The result showed that the plant height and leaf length of pineapple varied significantly due to the treatments, where as the canopy spread, number of leaves and leaf width did not show any significant variations.

The plant height was the maximum of 13.78cm in the plot treated with 0.4% Hexaconazole followed by control which were on par. Hexaconazole 0.5% showed the least plant height of 11.09 cm followed by Mancozeb 0.2%.

Leaf length also followed the same trend with 0.4% Hexaconazole recording the highest leaf length of 13.38cm and 0.5% Hexaconazole recording 10.56cm.

The observations on growth parameters of pineapple indicate that Hexaconazole 0.5% has slight toxic effect on plant growth.

Treatment	Plant height (cm)	Canopy spread	Number of leaves	Leaf length (cm)	Leaf width (cm)
	(em)	(cm)	icuves	(em)	(em)
1. Control	17.16	25.7	10.46	16.16	1.40
2. Hexaconazole 0.4%	17.18	25.06	10.62	15.28	1.40
3. Hexaconazole 0.5%	14.7	21.10	11.16	12.98	1.34
4. Mancozeb 0.2%	18.02	25.92	11.34	17.48	1.46
GM	16.78	24.45	10.90	15.48	1.4
SEm	0.973	1.362	0.834	0.924	0.087
CD(0.05)	ns	ns	ns	2.847	ns

The plant height, canopy spread, number of leaves per plant and width of leaves of pineapple did not show any variation due to the fungicide treatments. However, the length of leaves significantly varied with the treatments. The leaf length was maximum of 17.48 cm recorded by Mancozeb 0.2% which was on par with the control and Hexaconazole 0.4%. The leaf length was significantly low in Hexaconazole 0.5% indicating a growth retarding effect at the higher doze of 0.5% of Hexaconazole.

Treatment	Plant height (cm)	Canopy spread (cm)	Number of leaves	Leaf length (cm)	Leaf width (cm)
	20.76	26.09	11.39	17.86	1.56
1. Control	20.70	20.09	11.59	17.00	1.50
2. Hexaconazole 0.4%	19.64	27.88	11.60	18.8	1.49
3. Hexaconazole 0.5%	16.91	22.78	9.29	16.06	1.18
4. Mancozeb 0.2%	22.43	26.62	12.63	21.70	1.51
GM	19.94	25.84	11.23	18.61	1.44
SEm	2.05	2.730	0.908	2.016	0.143
CD(0.05)	ns	ns	ns	ns	ns

None of the growth parameters of pineapple showed any variation due to the fungicide treatments nine months after planting.

#### 3.6. Summary and conclusion

The disease index was 42%, 37% and 72% at the time of first, second and third fungicides spray, respectively. All the fungicide treatments resulted in good control of collar rot and other fungal diseases. Hexaconazole 0.5% was superior to 0.4% in disease control. The phytotoxicity symptoms showed no significant variations among the treatments.

Observations on plant growth such as plant height, canopy spread, no of leaves, leaf length and leaf width were also recorded at regular intervals. The first observations on growth showed that plant height and leaf length alone significantly varied due to treatments. Both plant height and leaf length were significantly higher in control and Hexaconazole 0.4% and lower in hexaconazole 0.5% and Mancozeb 0.2%. During the second observations leaf length alone significantly varied due to treatments. Hexaconazole 0.5% recorded significantly lower leaf length compared to other treatments. During the last growth observations, none of the growth parameters varied significantly due to the treatments.

The evaluation of Samarth (Hexaconazole 2% SC) against pineapple collar rot and other diseases for one season during 2010-11 show that it is highly effective in controlling the diseases. Hexaconazole 0.5% is more efficient in disease control though it slightly affected plant growth in terms of plant height and leaf length in the early stages with no marked difference thereafter. Hexaconazole 0.4% is safest with good disease control efficiency.

#### 4. Micropropagation of Banana

#### Objective

Fresh inoculation and micropropagation of banana (Red banana, Nendran, Robesta, Poovan, Njalipoovan)





Hardening





Small plantlets in charcoal media for rooting





Bulging and greening within two weeks



Inoculation of bud into the media

Figure 9. Tissue culture of banana

#### Technical programme

The plant part (Explant) taken for fresh inoculation are Suckers. They are surface sterilized by running tap water, treated in soap water and with 1% emisan for 20 minutes. For further treatment, the explants are taken into laminar air flow chamber. For removing the traces of emisan and mercuric chloride, a solution of 1% ascorbic acid and 1% citric acid is used.

In the laminar air flow chamber the explants are washed in 0.1% mercuric chloride for 4 minutes. Explants are washed thoroughly with a solution of 1% ascorbic acid and 1% citric acid to remove the traces of mercuric chloride and are inoculated into media 5BA.



Pineapple Research Station (Kerala Agricultural University), Vazhakulam-686 670, Muvattupuzha, Ernakulam, Kerala Tel. & Fax: 0485-2260832, E-mail: prsvazhakulam@kau.in, prsvkm@gmail.com, Web: www.kau.edu/prsvkm



Suckers (Explant)



Buds





Surface sterilization in emisan/ bavastin





Mercuric chloride treatment in LAF

**Grand naine** cultures were bought from Banana Research Station, Kannara. The cultures were subcultured in 5BA media and for rooting 1NAA + charcoal with half MS was used.

#### Result

Elongation and bulging of the bud is observed within two weeks.

#### 5. Planting material production

The Planting material production, receipt, target, etc for 2010-11 are furnished below

 Table 23. Planting material production , receipt, target, etc for 2010-11

Crop/Variety	Target	Production	Price	Sale	Receipt	Stock	Target for
	(No.)	(No.)	(Rs.)	(No.)	(Rs.)	balance	2011-12
						(No.)	(No.)
Pineapple TC	10000	8500	10	5422	31760	3000	5000
Passion fruit seedlings	5000	2500	5	171	855	2300	1000
Passion fruit TC & Rooted Cuttings		100	10	0	0	10	500
Banana TC		30	15	22	330	8	2000
Total					32945		

Date: 30.04.2011

Associate Professor of & Head

	Bill-var expe 321 Pineapp	nditure detai	IS Of Pinea Station	pple Resea	arch Statio	on Vazh	akulam fo	or 2010	<b>J-11</b>										
	321-31-3370			e''															
	BRNo	110	130	142	210	300	236	237	222	223	226	330	410	418	419	420	821	921	Tota
1 2	1/10-11 3/'10-11		16271	4500															16271 4500
	4/10-11	45459		4300															45459
4	5/10-11						10480												10480
	6/10-11				2000												504		2000
6 7	7/10-11	48729															521		521 48729
8	11/10-11	40723	16271																16271
9	13/10-11			3400															3400
10 11	14/10-11 17/10-11			9085								400							9085 400
12	18/10-11											400		850					850
13	19/10-11													7100					7100
	20/10-11	105.10					15199												15199
	21/10-11 23/10-11	46549					950												46549 950
	24/10-11						550										476		476
18	25/10-11											1000							1000
	26/10-11	46549			248														248
	27/10-11 28/10-11	40049	16271																46549 16271
22	29/10-11			4000															4000
	31/10-11			8070															8070
	33/10-11 34/10-11				2500 5688														2500 5688
	35/10-11				5000										1450				1450
27	38/10-11				996														996
	39/10-11						0000	[	498			]			[				498
	40/10-11 41/10-11						9692 29856												9692 29856
	42/10-11			750			20000												750
32	43/10-11				126														126
	44/10-11 45/10-11				3000												892		<u>3000</u> 892
	46/10-11		16271														092		16271
	48/10-11			4200															4200
	49/10-11	105.10		10600															10600
	53/10-11 54/10-11	46549														775			<u>46549</u> 775
	55/10-11													1650		110			1650
	57/10-11															9900			9900
42	58/10-11 59/10-11						11789										E00		11789
43 44	60/10-11								1387								582		582 1387
	61/10-11												17300						17300
	62/10-11		16271																16271
	64/10-11 65/10-11			4800 10575															4800 10575
	68/10-11			10373					682										682
50	69/10-11	46549																	46549
51	70/10-11	147500			5181														5181
52 53	73/10-11 74/10-11	147520					9044												<u>147520</u> 9044
	75/10-11				5														5
	76/10-11											40							40
	77/10-11 78/10-11				2000												1382		2000 1382
	79/10-11															6500	1302		6500
	81/10-11			5040															5040
	84/10-11	EALOA														0			0 E4101
	86/10-11 87/10-11	54161 1500																	54161 1500
63	88/10-11		27707																27707
64	89/10-11		1500																1500
	91/10-11 94/10-11			4000 6360															4000 6360
	97/10-11	80247		0000															80247
68	98/10-11					185													185
	99/10-11					445	10000												445
70 71	102/10-11 103/10-11						18380 8395												18380 8395
72	108/10-11																661		661
73	109/10-11		18075	,															18075
	110/10-11 113/10-11			1400 5580															1400 5580
	117/10-11	50303		5560															50303
	119/10-11										6000								6000
78	120/10-11								1488										1488
79 80	121/10-11 122/10-11						8629										689		<u>8629</u> 689
81	122/10-11				5525												009		5525
				4300															4300
82 83	125/10-11 128/10-11			3780															3780

86 <sup>-</sup> 87 <sup>-</sup>	133/10-11 135/10-11				1			I I											4007
87 <sup>-</sup>	135/10-11		18075				5724												18075 5724
88	136/10-11				333		0/21												333
	137/10-11				6465												0.01		6465
	139/10-11 140/10-11								562								661		66 <sup>-</sup> 562
	141/10-11							500	502										50
92 <sup>-</sup>	142/10-11				1200														1200
	143/10-11											140							140
	144/10-11 145/10-11		18075									1106							1100 1807
	146/10-11		10070	4000															4000
	149/10-11			4500															4500
	153/10-11 156/10-11	76371							525										76371
	157/10-11								525									615	52 61
	158/10-11						6171												617
	160/10-11		18075																1807
	161/10-11 162/10-11					1021											661		66 <sup>°</sup> 102°
	163/10-11					770													77
	164/10-11					450													45
	165/10-11					444													44
	166/10-11 167/10-11					594 453													59 45
	170/10-11			4400		400													440
111	173/10-11			7770															777
	176/10-11				3000								0050						300
	177/10-11 178/10-11											1393	3950						395 1393
115	180/10-11						3628												362
116	187/10-11					_							_	6950					695
	188/10-11 189/10-11				214												768		214 768
	191/10-11				6												100		/0
120	192/10-11	76371																	7637 <sup>-</sup>
	193/10-11		29314																29314
	195/10-11 197/10-11			3200 6476															320 647
	200/10-11			0470	308														308
	201/10-11					150													150
	202/10-11					300													300
	203/10-11 204/10-11					300 300													300 300
	205/10-11					300													300
	206/10-11					375													375
	207/10-11 209/10-11	115893					3992												<u>115893</u> 3992
	215/10-11				4990		0002												4990
134	216/10-11																674		674
	220/10-11		19686	4070															1968
	223/10-11 228/10-11	82017		4070															4070 82017
	233/10-11	02017					4650												465
	235/10-11									775									77
	239/10-11 245/10-11											170					661		<u>66</u> 170
	247/10-11				9800							170							980
144	249/10-11				8700														870
	250/10-11					450						]				9260			926
	251/01-11 252/10-11					150 150													150 150
	253/10-11					150				_									15
149	254/10-11				3672														367
	255/10-11 256/10-11				8400 6983														8400 6983
	256/10-11 257/10-11				6983 845														<u> </u>
153	258/10-11				6983														698
	261/10-11			9818															981
	262/10-11 TOTAL	1041138	231862	4400 139074	89168	6537	146579	500	5142	775	6000	4240	21250	16550	1450	26/125	8628	615	440
$\longrightarrow$	. VIAL	10-1130	201002	1000/4	53100	0001	1-103/3	550	5142	113	5000	7243	21230	10000	1-10	20400	0020	515	17-1333
		0 "Research ir	Passion fr																
	16/10-11			3060 1800															306
	50/10-11 67/10-11			1800															180 222
	83/10-11			3510															351
	106/10-11				7900														790
	116/10-11 123/10-11			2580	5900														258 590
	123/10-11			4680	5900														<u> </u>
	151/10-11			4935															493
	208/10-11				5000														500
10	000/40 **	, I			25900			ı				ı					I	ı	2590
10 2 11 2	230/10-11												l						
10 2 11 2 12 2	230/10-11 238/10-11 265/10-11			3885	11700														1170

	321-31-4449 "Bree	dig for yield an		eapple"									00
	2/10-11 12/10-11		3800 3600									 	 38 36
	15/10-11		6090									 	 60
	30/10-11		4400										44
	32/10-11		10220										102
	47/10-11		4500										45
7	51/10-11		6520										65
	52/10-11		1440									 	14
	63/10-11		5000									 	 50
	66/10-11		9270									 	 92
	72/10-11		540	14500									 5
	80/10-11 82/10-11		1905	14590								 	145 19
	85/10-11		1905	0									19
	92/10-11		3500	0									35
	95/10-11		0000						170				1
	111/10-11		4200										42
	114/10-11		3270										32
19	127/10-11		2200										22
	129/10-11		3660										36
	134/10-11								380			 	3
	147/10-11		4600									 	 46
	150/10-11		4230									 	 42
	159/10-11		4400						560			 	5
	171/10-11 174/10-11		4400 8010									 	 44 80
	179/10-11		0010	2500								 	25
	182/10-11			2000	120								1
	183/10-11				180								1
30	184/10-11				300								3
31	185/10-11				420								4
32	190/10-11								510				5
	196/10-11		4730									 	 47
	199/10-11		2591									 	 25
	211/10-11			221				_					 2
	214/10-11 224/10-11		2410	974								 	 9 34
	227/10-11		3410 5365									 	34 53
	229/10-11		5505	24000									240
	246/10-11			750									7
	263/10-11		4400				1 1					 	 44
41			1 7700										
	264/10-11		6435										64
42		0		43035	1020				1620				
42	264/10-11 TOTAL		6435 0 122286						1620				64
42	264/10-11 TOTAL 321-31-8754 Evalu		6435 0 122286 icide 'Samarth			t of pinea	pple		1620				64 1679
42	264/10-11 TOTAL 321-31-8754 Evalu 93/10-11		6435 0 122286	' against c		t of pinea	pple		1620				64 1679 40
42 1 2	264/10-11 <b>TOTAL</b> <b>321-31-8754 Evalu</b> 93/10-11 96/10-11		6435 0 122286 icide 'Samarth	' against o 2000		t of pinea	pple		1620				64 1679 40 20
42 1 2 3	264/10-11 TOTAL 321-31-8754 Evalu 93/10-11 96/10-11 104/10-11		6435 0 122286 icide 'Samarth	' against o 2000 520		t of pinea	pple		1620				64 1679 40 20
42 1 2 3 4	264/10-11 TOTAL 321-31-8754 Evalu 93/10-11 96/10-11 104/10-11 105/10-11		6435 0 122286 icide 'Samarth	' against o 2000 520 2500		t of pinea	pple		1620				64 1679 40 20 5
42 1 2 3 4 5	264/10-11 <b>TOTAL</b> <b>321-31-8754 Evalu</b> 93/10-11 96/10-11 104/10-11 105/10-11 107/10-11		6435 0 122286 icide 'Samarth 4000	' against o 2000 520		t of pinea	pple		1620				64 1679 40 20 25 85
42 1 2 3 4 5 6	264/10-11 TOTAL 321-31-8754 Evalu 93/10-11 96/10-11 104/10-11 105/10-11 107/10-11 112/10-11		6435 0 122286 icide 'Samarth 4000 3800	' against o 2000 520 2500		t of pinea	pple		1620				64 1679 40 20 25
42 1 2 3 4 5 6 7	264/10-11 <b>TOTAL</b> <b>321-31-8754 Evalu</b> 93/10-11 96/10-11 104/10-11 105/10-11 107/10-11		6435 0 122286 icide 'Samarth 4000	' against o 2000 520 2500		t of pinea	pple		1620				64 1679 40 20 20 20 20 20 20 20 20 20 20 20 20 20
42 1 2 3 4 5 6 7 8 9	264/10-11 TOTAL 321-31-8754 Evalu 93/10-11 96/10-11 104/10-11 105/10-11 105/10-11 112/10-11 115/10-11 126/10-11 131/10-11		6435 0 122286 icide 'Samarth 4000 4000 3800 5190 1800 6870	' against o 2000 520 2500		t of pinea	pple		1620				64 1679 40 20 20 20 85 85
42 1 2 3 4 5 6 7 8 9 0	264/10-11 TOTAL 321-31-8754 Evalu 93/10-11 96/10-11 104/10-11 105/10-11 107/10-11 112/10-11 115/10-11 126/10-11 131/10-11 148/10-11		6435 0 122286 icide 'Samarth 4000 3800 5190 1800 6870 4600	' against o 2000 520 2500		t of pinea	pple		1620				64 1679 40 20 20 21 21 33 34 35 55 11 8 55 11 8 40
42 1 2 3 4 5 5 6 7 7 8 9 0 1	264/10-11 TOTAL 321-31-8754 Evalu 93/10-11 96/10-11 104/10-11 105/10-11 107/10-11 112/10-11 115/10-11 126/10-11 131/10-11 148/10-11 152/10-11		6435 0 122286 icide 'Samarth 4000 4000 3800 5190 1800 6870	' against c 2000 520 2500 8500		t of pinea	pple						64 1679 40 20 20 20 20 20 20 20 20 20 20 20 20 20
42 1 2 3 4 5 5 6 7 8 9 0 1 2	264/10-11 TOTAL 321-31-8754 Evalu 93/10-11 96/10-11 104/10-11 105/10-11 107/10-11 112/10-11 112/10-11 126/10-11 131/10-11 148/10-11 152/10-11 168/10-11		6435 0 122286 icide 'Samarth 4000 3800 5190 1800 6870 4600	' against o 2000 520 2500 8500 		t of pinea	pple						64 1679 20 20 21 22 83 33 5 <sup>-</sup> 18 65 40 44 11 <sup>-</sup>
42 1 2 3 3 4 5 6 7 8 9 0 1 2 3	264/10-11 TOTAL 321-31-8754 Evalu 93/10-11 96/10-11 104/10-11 105/10-11 105/10-11 112/10-11 115/10-11 126/10-11 131/10-11 148/10-11 152/10-11 168/10-11 169/10-11		6435 0 122286 icide 'Samarth 4000 3800 5190 1800 6870 4600 4470 4470	' against c 2000 520 2500 8500		t of pinea	pple	Image: Constraint of the sector of					64 1679 40 20 21 22 88 33 55 55 11 68 40 44 41 17 9
42 1 2 3 3 3 3 0 1 2 3 4	264/10-11 TOTAL 321-31-8754 Evalu 93/10-11 96/10-11 104/10-11 105/10-11 105/10-11 112/10-11 115/10-11 126/10-11 131/10-11 148/10-11 152/10-11 169/10-11 172/10-11		6435 0 122286 icide 'Samarth 4000 3800 5190 1800 6870 4600 4470 3900	' against o 2000 520 2500 8500 		t of pinea	pple						6 167 4 2 2 3 3 5 5 5 1 4 4 4 4 4 11 17 3
42 1 2 3 4 5 0 1 2 3 4 5	264/10-11 TOTAL 321-31-8754 Evalu 93/10-11 96/10-11 104/10-11 105/10-11 105/10-11 112/10-11 115/10-11 126/10-11 148/10-11 152/10-11 169/10-11 172/10-11 175/10-11		6435 0 122286 icide 'Samarth 4000 3800 5190 1800 6870 4600 4470 4470	' against c 2000 520 2500 8500 		t of pinea	pple						6 167 4 2 2 8 3 3 5 5 1 7 6 6 4 4 4 4 11 17 3 3
42 2 3 5 6 6	264/10-11 TOTAL 321-31-8754 Evalu 93/10-11 96/10-11 104/10-11 105/10-11 105/10-11 107/10-11 112/10-11 126/10-11 131/10-11 148/10-11 168/10-11 169/10-11 172/10-11 175/10-11 181/10-11		6435 0 122286 icide 'Samarth 4000 3800 5190 1800 6870 4600 4470 3900 3615	' against o 2000 520 2500 8500 		t of pinea	pple						6 167 4 2 2 8 8 3 3 5 5 1 1 6 6 4 4 4 4 11 177 3 3
42 2 3 4 5 7 3 0 0 1 2 3 4 5 5 6 7	264/10-11 TOTAL 321-31-8754 Evalu 93/10-11 96/10-11 104/10-11 105/10-11 105/10-11 112/10-11 115/10-11 126/10-11 148/10-11 152/10-11 169/10-11 172/10-11 175/10-11		6435 0 122286 icide 'Samarth 4000 3800 5190 1800 6870 4600 4470 3900	' against c 2000 520 2500 8500 		t of pinea	pple						6 167 4 2 8 3 3 5 5 1 6 4 4 4 11 17 3 3 3 4
42 2 3 4 5 7 3 9 0 1 2 3 4 5 6 6 7 8	264/10-11 TOTAL 321-31-8754 Evalu 93/10-11 96/10-11 104/10-11 105/10-11 105/10-11 107/10-11 112/10-11 126/10-11 131/10-11 148/10-11 169/10-11 172/10-11 175/10-11 181/10-11 194/10-11		6435 0 122286 icide 'Samarth 4000 3800 5190 1800 6870 4600 4470 3900 3615 4000	' against c 2000 520 2500 8500 		t of pinea	pple						6 167 4 2 2 8 3 3 5 5 1 1 6 4 4 4 4 4 4 4 4 8 8
42 1 2 3 4 5 6 7 8 9 0	264/10-11         TOTAL         321-31-8754 Evalu         93/10-11         96/10-11         104/10-11         105/10-11         107/10-11         112/10-11         112/10-11         112/10-11         112/10-11         152/10-11         168/10-11         168/10-11         172/10-11         175/10-11         181/10-11         198/10-11         210/10-11         210/10-11         217/10-11		6435 0 122286 icide 'Samarth 4000 3800 5190 1800 6870 4600 4470 3900 3615 4000	' against c 2000 520 2500 8500 111172 17900 316		t of pinea	pple						61679 44 22 88 33 35 5 11 6 6 44 44 111 177 33 33 3 3 3 3 3 3 3 3 3 3 3 3 3
42 1 2 3 4 5 6 7 8 9 0 1 2 3 4 5 6 7 8 9 0 1 1 2 3 4 5 6 7 8 9 0 1 1 2 3 4 5 6 7 7 8 9 9 0 1 1 1 1 1 1 1 1 1 1 1 1 1	264/10-11 TOTAL 321-31-8754 Evalu 93/10-11 96/10-11 104/10-11 105/10-11 105/10-11 112/10-11 115/10-11 126/10-11 131/10-11 148/10-11 152/10-11 169/10-11 175/10-11 175/10-11 194/10-11 198/10-11 217/10-11 217/10-11 218/10-11		6435 0 122286 icide 'Samarth 4000 3800 5190 1800 6870 4600 4470 3900 3615 4000	' against c 2000 520 2500 8500 		t of pinea	pple						61679 44 22 88 33 55 14 44 44 44 44 111 1779 33 33 34 44 88 6 33 14
42 1 2 3 4 5 6 7 8 9 0 1 2 3 4 5 6 7 8 9 0 1 2 3 4 5 6 7 8 9 0 1 2 3 4 5 5 6 7 7 8 9 0 0 1 2 2 1 2 2 1 2 2 1 2 2 1 2 2 2 2 2 2 2 2 2 2 2 2 2	264/10-11         TOTAL         321-31-8754 Evalu         93/10-11         96/10-11         104/10-11         105/10-11         105/10-11         107/10-11         112/10-11         115/10-11         126/10-11         131/10-11         148/10-11         152/10-11         168/10-11         172/10-11         175/10-11         181/10-11         194/10-11         210/10-11         218/10-11         218/10-11         219/10-11		6435 0 122286 icide 'Samarth 4000 3800 5190 1800 6870 4600 4470 3900 3615 4000	' against c 2000 520 2500 8500 111172 17900 316		t of pinea	pple						6 1679 44 22 88 33 55 55 14 44 44 44 44 44 111 177 33 33 33 33 33 33 33 34 44 33 12 55
42 1 2 3 4 5 6 7 7 8 9 0 1 2 3 4 5 6 7 8 9 0 1 2 3 4 5 6 7 8 9 0 1 2 3 4 5 6 6 7 7 8 9 0 1 2 3 4 5 6 6 7 7 8 9 0 1 1 2 3 4 5 6 6 7 7 8 9 0 1 1 2 3 4 5 6 6 7 7 8 9 0 1 1 2 3 4 5 6 6 7 7 8 9 0 1 1 2 3 4 5 6 6 7 7 8 9 0 1 1 2 1 1 1 1 1 1 1 1 1 1 1 1 1	264/10-11         TOTAL         321-31-8754         By 2000         93/10-11         96/10-11         104/10-11         105/10-11         105/10-11         107/10-11         112/10-11         115/10-11         126/10-11         131/10-11         148/10-11         152/10-11         168/10-11         172/10-11         175/10-11         181/10-11         194/10-11         198/10-11         210/10-11         218/10-11         219/10-11         219/10-11         221/10-11		6435 0 122286 icide 'Samarth 4000 3800 5190 1800 6870 4600 4470 3900 3615 4000	' against c 2000 520 2500 8500 111172 17900 316	collar ro	t of pinea	pple						6 167 4 2 2 3 3 5 5 5 1 1 6 6 4 4 4 4 4 4 11 17 7 3 3 3 3 3 3 3 3 3 3 3 3 3 3 3 3
42 2 3 4 5 7 3 0 1 2 3 4 5 6 6 7 8 9 0 1 2 3 4 9 0 1 2 3 4 4	264/10-11         TOTAL         321-31-8754         Pail         93/10-11         96/10-11         104/10-11         105/10-11         105/10-11         105/10-11         107/10-11         115/10-11         115/10-11         131/10-11         148/10-11         152/10-11         168/10-11         172/10-11         175/10-11         181/10-11         198/10-11         210/10-11         219/10-11         219/10-11         221/10-11         222/10-11		6435 0 122286 icide 'Samarth 4000 3800 5190 1800 6870 4600 4470 3900 3615 4000 8398 4000 8398 4000	' against c 2000 520 2500 8500 111172 17900 316		t of pinea	pple						6 167 4 2 8 3 3 5 5 7 1 6 4 4 4 11 177 3 3 3 3 4 4 8 8 3 1
42 2 3 4 5 7 3 0 1 2 3 4 5 6 7 8 9 0 1 2 3 4 5 6 7 7 8 9 0 1 2 3 4 5 6 7 7 8 8 9 0 0 1 2 3 4 5 5 6 7 7 8 8 9 0 0 1 1 2 5 5 5 7 5 8 9 0 0 1 2 5 5 5 5 5 5 5 5 5 5 5 5 5 5 5 5 5 5	264/10-11         TOTAL         321-31-8754 Evalu         93/10-11         96/10-11         104/10-11         105/10-11         105/10-11         107/10-11         112/10-11         115/10-11         126/10-11         131/10-11         148/10-11         152/10-11         168/10-11         172/10-11         175/10-11         181/10-11         198/10-11         210/10-11         210/10-11         219/10-11         221/10-11         222/10-11         225/10-11		6435 0 122286 icide 'Samarth 4000 3800 5190 3800 5190 1800 6870 4600 4470 4470 3900 3615 4000 8398 4000 8398 3615 4000 8398 80 80 80 80 80 80 80 80 80 80 80 80 80	' against c 2000 520 2500 8500 111172 17900 316	collar ro	t of pinea	Image: Control of the sector of the secto						6 167 4 2 2 8 8 3 3 5 5 1 1 6 6 4 4 4 4 11 177 3 3 3 3 1 1 1 1 2 3 3 3 3 3 3 3 3 3 3 3
42 2 3 4 5 7 3 0 1 2 3 4 5 6 7 8 9 0 1 2 3 4 5 6 7 8 9 0 1 2 3 4 5 6 7 8 9 0 1 2 3 4 5 5 6 7 6 7 6 7 8 9 9 0 1 2 5 6 6 7 6 7 6 7 6 7 7 7 8 7 8 7 7 8 7 8 7	264/10-11         TOTAL         321-31-8754 Evalu         93/10-11         96/10-11         104/10-11         105/10-11         105/10-11         107/10-11         112/10-11         115/10-11         126/10-11         131/10-11         148/10-11         152/10-11         169/10-11         172/10-11         175/10-11         181/10-11         198/10-11         210/10-11         217/10-11         218/10-11         222/10-11         222/10-11         225/10-11         226/10-11		6435 0 122286 icide 'Samarth 4000 3800 5190 1800 6870 4600 4470 3900 3615 4000 8398 4000 8398 4000	' against c 2000 520 2500 8500 111172 17900 316 316	collar ro	t of pinea	Image: Control of the sector of the secto						6 167 4 2 8 3 3 5 5 1 1 6 4 4 4 4 11 177 3 3 3 3 1 3 13
42 2 3 4 5 7 3 9 0 1 2 3 4 5 6 6 7 8 9 9 0 1 2 3 4 5 6 6 7 8 9 9 0 1 2 3 4 5 5 6 6 7 7 8 9 9 0 7 7 8 9 7 7 7 8 9 7 7 7 7 7 8 9 7 7 7 7	264/10-11         TOTAL         321-31-8754 Evalu         93/10-11         96/10-11         104/10-11         105/10-11         105/10-11         107/10-11         112/10-11         115/10-11         126/10-11         131/10-11         148/10-11         152/10-11         168/10-11         172/10-11         175/10-11         181/10-11         194/10-11         194/10-11         210/10-11         218/10-11         219/10-11         222/10-11         225/10-11         226/10-11         234/10-11		6435 0 122286 icide 'Samarth 4000 3800 5190 3800 5190 1800 6870 4600 4470 4470 3900 3615 4000 8398 4000 8398 3615 4000 8398 80 80 80 80 80 80 80 80 80 80 80 80 80	' against c 2000 520 2500 8500 111172 17900 316	collar ro	t of pinea	Image: Control of the sector of the secto				5300		6 1679 44 22 83 33 55 55 10 44 44 44 44 44 44 44 44 33 3 3 3 3 3 3
42 2 3 4 5 6 7 8 9 0 1 2 3 4 5 6 7 8 9 0 1 2 3 4 5 6 7 8 9 0 1 2 3 4 5 6 7 8 9 0 1 2 3 4 5 6 7 8 9 0 1 2 3 4 5 6 6 7 8 9 0 1 2 3 4 5 6 6 7 8 9 0 1 2 3 4 5 6 6 7 8 9 0 1 2 3 4 5 6 6 7 8 9 0 1 2 3 4 5 6 6 7 8 9 0 1 1 2 3 4 5 6 6 7 8 9 0 1 2 3 4 5 6 6 7 8 9 0 1 2 3 4 5 6 6 7 8 9 0 1 1 2 3 4 5 6 6 7 8 9 0 1 2 3 4 5 5 6 6 7 8 9 0 1 2 3 4 5 5 6 6 7 8 9 0 1 2 3 4 5 5 6 6 7 8 9 0 1 2 3 4 5 5 6 6 7 8 9 0 1 2 3 4 5 5 6 6 7 8 8 9 0 1 7 8 8 9 8 8 8 8 8 8 8 8 8 8 8 8 8	264/10-11         TOTAL         321-31-8754 Evalu         93/10-11         96/10-11         104/10-11         105/10-11         105/10-11         107/10-11         112/10-11         115/10-11         126/10-11         131/10-11         148/10-11         152/10-11         168/10-11         172/10-11         172/10-11         175/10-11         181/10-11         194/10-11         194/10-11         210/10-11         210/10-11         219/10-11         221/10-11         222/10-11         226/10-11         234/10-11         236/10-11		6435 0 122286 icide 'Samarth 4000 3800 5190 1800 6870 4600 4470 3900 3615 4000 8398 4000 8398 4000 3500	' against c 2000 520 2500 8500 111172 17900 316 316	collar ro	t of pinea	Image: Constraint of the sector of the se			5000	5300		6 167 4 2 2 3 3 5 5 5 5 1 4 4 4 4 4 4 4 4 4 4 4 4 4 11 177 3 3 3 3 3 3 3 3 3 3 3 3 3 3 3 3
42 2 3 4 5 6 7 8 9 0 1 2 3 4 5 6 7 8 9 0 1 2 3 4 5 6 7 8 9 0 1 2 3 4 5 6 7 8 9 0 1 2 3 4 5 6 7 8 9 0 1 2 3 4 5 6 7 8 9 0 1 2 3 4 5 6 7 8 9 0 1 2 3 4 5 6 7 8 9 0 1 2 3 4 5 6 7 8 9 0 1 2 3 4 5 6 7 7 8 9 0 1 2 3 4 5 6 7 7 8 9 0 1 2 3 4 5 7 7 8 9 0 1 2 3 4 5 7 7 8 9 0 1 2 2 3 4 5 7 7 8 9 0 1 2 2 3 4 5 7 7 8 9 0 1 2 3 4 5 7 7 8 9 0 1 2 2 3 4 5 7 7 8 9 0 1 2 3 4 5 7 7 8 9 9 0 1 2 3 4 7 7 8 9 9 0 1 2 7 7 8 9 9 0 1 2 7 7 8 9 9 9 9 9 1 2 7 7 8 9 9 9 9 9 9 1 2 7 7 8 9 9 9 9 9 9 9 9 9 9 9 9 9	264/10-11         TOTAL         321-31-8754 Evalu         93/10-11         96/10-11         104/10-11         105/10-11         105/10-11         107/10-11         115/10-11         115/10-11         131/10-11         148/10-11         152/10-11         168/10-11         172/10-11         172/10-11         175/10-11         181/10-11         198/10-11         210/10-11         210/10-11         219/10-11         221/10-11         222/10-11         225/10-11         234/10-11         236/10-11         237/10-11		6435 0 122286 icide 'Samarth 4000 3800 5190 3800 5190 1800 6870 4600 4470 4470 3900 3615 4000 8398 4000 8398 300 3615 4000 8398 300 3615 4000 8398 300 3615 4000 8398 4000 800 800 800 800 800 800 800 800 8	' against c 2000 520 2500 8500 111172 17900 316 316	collar ro	t of pinea	Image: Control of the sector of the secto			5000	5300		6 167 4 2 2 8 8 3 3 5 5 5 1 7 4 4 4 4 4 4 4 4 4 4 4 11 17 3 3 3 3 3 3 3 3 3 3 3 3 3 3 3 3 3
42 1 2 3 4 5 6 7 3 9 0 1 2 3 4 5 6 7 8 9 0 1 2 3 4 5 6 7 8 9 0 1 2 3 4 5 6 7 8 9 0 0 1 2 3 4 5 6 7 7 8 9 0 0 1 2 3 4 5 6 7 7 8 9 0 0 1 2 3 4 5 6 7 7 8 9 0 0 1 2 3 4 5 6 7 7 8 9 0 0 1 2 3 4 5 6 7 7 8 9 0 0 1 2 3 4 5 6 7 7 8 9 0 0 1 2 3 4 5 6 7 7 8 9 0 0 1 2 3 4 5 6 7 7 8 9 0 0 1 2 3 4 5 6 7 7 8 9 0 0 1 2 3 4 5 6 7 7 8 9 0 0 1 2 3 4 5 6 7 7 8 9 0 0 1 2 3 4 5 6 7 7 8 9 0 0 1 2 3 4 5 6 7 7 8 9 0 0 1 2 3 4 5 6 7 7 8 9 0 0 0 1 2 5 6 7 7 8 9 0 0 0 1 2 5 6 7 7 8 9 0 0 1 2 5 5 6 7 7 8 9 0 0 1 1 2 5 5 6 7 7 8 9 0 0 1 1 2 5 5 7 7 8 9 0 0 1 1 1 1 1 1 1 1 1 1 1 1 1	264/10-11         TOTAL         321-31-8754 Evalu         93/10-11         96/10-11         104/10-11         105/10-11         107/10-11         112/10-11         115/10-11         126/10-11         131/10-11         148/10-11         152/10-11         168/10-11         172/10-11         175/10-11         181/10-11         198/10-11         210/10-11         217/10-11         217/10-11         222/10-11         222/10-11         222/10-11         225/10-11         236/10-11         237/10-11         237/10-11		6435 0 122286 icide 'Samarth 4000 3800 5190 1800 6870 4600 4470 3900 3615 4000 8398 4000 8398 4000 3500	' against c 2000 520 2500 8500 111172 17900 316 316	collar ro	t of pinea	Image: Control of the sector of the secto			5000	5300		6 167 4 2 2 8 8 3 3 5 5 5 1 7 4 4 4 4 4 4 4 4 4 4 4 11 17 3 3 3 3 3 3 3 3 3 3 3 3 3 3 3 3 3
42 1 2 3 4 5 6 7 8 9 0 1 2 3 4 5 6 7 8 9 0 1 2 3 4 5 6 7 8 9 0 1 2 3 4 5 6 7 8 9 0 1 2 3 4 5 6 7 8 9 0 1 2 3 4 5 6 7 8 9 0 1 1 2 3 4 5 6 7 8 9 0 0 1 1 2 3 4 5 6 7 8 9 0 0 1 1 2 3 4 5 6 7 8 9 0 0 1 1 2 3 4 5 6 7 8 9 0 0 1 1 2 3 4 5 6 7 8 9 0 0 1 1 2 3 4 5 6 7 8 9 0 0 1 1 2 3 4 5 6 7 7 8 9 0 0 1 2 3 4 5 6 7 8 9 0 0 1 2 3 4 5 6 7 8 9 0 0 1 2 3 4 5 6 7 8 9 0 0 1 1 2 3 4 5 6 7 8 9 0 0 1 1 2 3 4 5 6 7 8 9 0 0 1 1 2 5 6 7 8 9 0 0 1 1 2 5 6 7 8 9 0 0 1 1 2 5 6 7 8 9 0 0 1 1 2 5 6 7 7 8 9 0 0 1 1 1 1 1 1 1 1 1 1 1 1 1	264/10-11         TOTAL         321-31-8754 Evalu         93/10-11         96/10-11         104/10-11         105/10-11         105/10-11         107/10-11         115/10-11         115/10-11         131/10-11         148/10-11         152/10-11         168/10-11         172/10-11         172/10-11         175/10-11         181/10-11         198/10-11         210/10-11         210/10-11         219/10-11         221/10-11         222/10-11         225/10-11         234/10-11         236/10-11         237/10-11		6435 0 122286 icide 'Samarth 4000 3800 5190 3800 5190 1800 6870 4600 4470 4470 3900 3615 4000 8398 4000 8398 300 3615 4000 8398 300 3615 4000 8398 300 3615 4000 8398 4000 800 800 800 800 800 800 800 800 8	' against c 2000 520 2500 8500 111172 17900 316 316	collar ro	t of pinea	Image: Control of the sector of the secto			5000	5300		6 167 4 2 8 3 3 5 5 1 1 6 4 4 4 11 17 3 3 3 3 3 1 1 1 5 5
42 1 2 3 4 5 6 7 8 9 0 1 2 3 4 5 6 7 8 9 0 1 2 3 4 5 6 7 8 9 0 1 2 3 4 5 6 7 8 9 0 1 2 3 4 5 6 7 8 9 0 1 2 3 4 5 6 6 7 8 9 0 1 2 3 4 5 6 6 7 8 9 0 1 2 3 4 5 6 6 7 8 9 0 0 1 2 3 4 5 6 6 7 8 9 0 0 1 2 3 4 5 6 6 7 8 9 0 0 1 2 2 3 4 5 6 6 7 7 8 9 0 0 1 2 2 3 4 5 6 6 7 7 8 9 0 0 1 2 5 6 6 7 7 8 9 0 0 1 2 5 6 6 7 7 8 9 0 0 1 2 5 6 6 7 7 8 9 0 0 1 2 5 6 6 7 7 8 9 0 0 1 2 2 3 4 5 6 6 7 7 8 9 0 0 1 2 5 6 6 7 7 8 9 0 0 1 2 2 7 8 9 0 0 1 2 2 1 2 2 1 2 1 2 2 1 2 2 1 2 2 1 2 2 1 2 2 1 2 2 1 2 2 2 1 2 2 2 2 2 2 2 2 2 2 2 2 2	264/10-11         TOTAL         321-31-8754 Evalu         93/10-11         96/10-11         104/10-11         105/10-11         105/10-11         107/10-11         112/10-11         115/10-11         126/10-11         131/10-11         148/10-11         152/10-11         168/10-11         172/10-11         175/10-11         181/10-11         194/10-11         194/10-11         210/10-11         210/10-11         210/10-11         210/10-11         218/10-11         22/10-11         222/10-11         225/10-11         234/10-11         237/10-11         241/10-11		6435 0 122286 icide 'Samarth 4000 3800 5190 3800 5190 1800 6870 4600 4470 4470 3900 3615 4000 8398 4000 8398 300 3615 4000 8398 300 3615 4000 8398 300 3615 4000 8398 4000 800 800 800 800 800 800 800 800 8	' against c 2000 520 2500 8500 111172 17900 316 316	collar ro	t of pinea	Image: Control of the sector of the secto			5000	5300		6 167 4 2 8 3 3 5 5 1 1 6 4 4 4 11 17 3 3 3 3 1 7 5 5 5
42 1 2 3 4 5 6 7 8 9 0 1 2 3 4 5 6 7 8 9 0 1 2 3 4 5 6 7 8 9 0 1 2 3 4 5 6 7 8 9 0 1 2 3 4 5 6 6 7 8 9 0 1 2 3 4 5 6 6 7 8 9 0 1 2 3 4 5 6 6 7 8 9 0 1 2 3 4 5 6 6 7 8 9 0 1 2 3 4 5 6 6 7 7 8 9 0 1 2 3 4 5 6 6 7 7 8 9 0 0 1 2 2 3 4 5 6 6 6 7 7 8 9 0 0 1 2 2 3 4 5 6 6 6 7 7 8 9 0 0 1 2 2 3 4 5 6 6 7 7 8 9 0 0 1 2 2 3 4 5 6 6 7 7 8 9 0 0 1 2 2 3 4 2 3 4 2 3 4 2 3 4 2 3 4 2 3 4 5 6 6 7 7 8 9 0 0 1 1 2 2 3 4 2 3 4 2 3 4 2 3 3 4 2 3 4 2 3 3 4 2 3 3 4 2 3 3 4 2 3 3 4 2 3 3 4 2 3 3 4 2 3 3 4 2 3 3 4 4 5 5 6 6 7 7 8 8 9 9 0 0 1 1 2 2 3 3 4 4 2 3 3 4 4 5 5 6 6 6 7 7 7 7 7 7 7 7 7 7 7 7 7	264/10-11         TOTAL         321-31-8754 Evalu         93/10-11         96/10-11         104/10-11         105/10-11         107/10-11         115/10-11         115/10-11         126/10-11         131/10-11         148/10-11         152/10-11         168/10-11         172/10-11         175/10-11         181/10-11         198/10-11         210/10-11         210/10-11         210/10-11         219/10-11         222/10-11         225/10-11         234/10-11         236/10-11         237/10-11         242/10-11         241/10-11         242/10-11		6435 0 122286 icide 'Samarth 4000 3800 5190 3800 5190 1800 6870 4600 4470 4470 3900 3615 4000 8398 4000 8398 300 3615 4000 8398 300 3615 4000 8398 300 3615 4000 8398 4000 800 800 800 800 800 800 800 800 8	' against o 2000 520 2500 8500 111172 17900 316 316 1561 1561 1886 1886 1886 0	collar ro	t of pinea				5000			6 167 4 2 2 8 3 3 5 5 5 4 4 4 4 4 4 4 4 11 17 3 3 3 3 3 3 3 3 3 3 3 3 3 3 3 3 3
42 1 2 3 4 5 6 7 3 4 5 6 7 3 4 5 6 7 8 9 0 1 2 3 4 5 6 7 8 9 0 1 2 3 4 5 6 7 8 9 0 1 2 3 4 5 6 7 7 8 9 0 1 2 3 4 5 6 7 7 8 9 0 1 2 3 4 5 6 7 7 8 9 0 1 2 3 4 5 6 7 7 8 9 0 1 2 3 4 5 6 7 7 8 9 0 1 2 3 4 5 6 7 7 8 9 0 1 2 2 3 4 5 6 7 7 8 8 9 0 1 2 2 3 4 5 6 7 7 8 9 0 1 2 2 3 4 5 6 7 7 7 8 9 0 1 2 2 3 4 5 6 7 7 8 9 0 1 2 2 3 4 5 6 7 7 8 9 0 1 2 2 3 4 5 6 7 7 8 9 0 1 2 2 3 4 5 5 6 7 7 8 9 0 1 2 2 3 3 4 5 5 6 7 7 7 8 9 0 0 1 2 2 3 3 4 5 5 6 7 7 7 8 9 0 0 1 2 2 5 6 7 7 7 7 7 7 7 7 7 7 7 7 7	264/10-11         TOTAL         321-31-8754 Evalu         93/10-11         96/10-11         104/10-11         105/10-11         107/10-11         115/10-11         115/10-11         126/10-11         131/10-11         148/10-11         152/10-11         168/10-11         172/10-11         175/10-11         181/10-11         198/10-11         210/10-11         210/10-11         210/10-11         210/10-11         222/10-11         222/10-11         225/10-11         236/10-11         237/10-11         240/10-11         241/10-11         243/10-11         244/10-11         248/10-11		6435 0 122286 icide 'Samarth 4000 3800 5190 3800 5190 1800 6870 4600 4470 4470 3900 3615 4000 3615 4000 38398 4000 3615 4000 3615 4000 3615 4000 3615 4000 3600 3600 600 600 600 600 600 600 60	' against o	collar ro	t of pinea				5000	5300		6 1679 44 22 88 33 55 14 44 44 44 44 44 111 177 33 33 33 33 34 44 88 9 12 13 13 15 55 14 15 15 16 16 16 16 16 16 16 16 16 16
42 1 2 3 4 5 6 7 8 9 0 1 2 3 4 5 6 7 8 9 0 1 2 3 4 5 6 7 8 9 0 1 2 3 4 5 6 7 8 9 0 1 2 3 4 5 6 6 7 8 9 0 1 2 3 4 5 6 6 7 8 9 0 1 2 3 4 5 6 6 7 8 9 0 1 2 3 4 5 6 6 7 8 9 0 1 2 3 4 5 6 6 7 8 9 0 1 2 2 3 4 5 6 6 6 7 8 9 9 0 1 2 2 3 4 5 6 6 6 7 8 9 9 0 1 2 2 3 4 5 6 6 6 7 8 9 9 0 1 2 2 3 4 4 5 5 6 6 7 8 9 9 0 1 2 2 3 4 4 5 5 6 6 7 8 9 9 0 1 2 2 3 4 4 5 5 6 6 7 8 9 9 0 1 2 2 3 4 4 5 5 6 6 7 8 8 9 9 0 1 1 2 2 3 3 4 4 5 5 6 6 6 7 8 8 9 9 1 2 5 6 6 6 7 8 8 9 9 1 2 5 6 6 6 7 8 8 9 9 1 2 5 6 6 6 7 8 8 9 9 1 2 5 6 6 6 7 8 8 9 9 1 2 5 6 6 6 7 7 8 8 8 9 9 1 5 6 6 6 6 7 7 8 8 8 9 9 6 6 6 6 6 6 7 7 8 8 8 8 9 9 6 6 6 6 6 7 7 8 8 8 8 8 8 8 8 8 8 8 8 8	264/10-11         TOTAL         321-31-8754 Evalu         93/10-11         96/10-11         104/10-11         105/10-11         107/10-11         112/10-11         115/10-11         126/10-11         131/10-11         148/10-11         152/10-11         168/10-11         172/10-11         175/10-11         181/10-11         194/10-11         194/10-11         210/10-11         210/10-11         218/10-11         222/10-11         222/10-11         225/10-11         234/10-11         234/10-11         234/10-11         241/10-11         244/10-11         248/10-11         248/10-11         248/10-11		6435         0       122286         icide 'Samarth         4000         3800         5190         1800         6870         4600         4470         3800         3800         3800         3800         3800         3800         3800         3800         4000         3900         3615         4000         8398         3500         13705         600         600         2508	' against o 2000 520 2500 8500 111172 17900 316 316 1561 1561 1886 1886 1886 0	collar ro	t of pinea				5000			64 1679 44 22 83 33 55 55 64 44 44 44 44 44 44 44 44 44 44 44 44
42 1 2 3 4 5 6 7 8 9 0 1 2 3 4 5 6 7 8 9 0 1 2 3 4 5 6 7 8 9 0 1 2 3 4 5 6 7 8 9 0 1 2 3 4 5 6 7 8 9 0 1 2 3 4 5 6 6 7 8 9 0 1 2 2 3 4 5 6 6 7 8 9 0 1 2 2 3 4 5 6 6 7 8 9 0 1 2 2 3 4 5 6 6 7 8 9 0 1 2 2 3 4 5 6 6 7 7 8 9 0 2 2 2 3 4 5 6 6 6 7 7 8 9 9 2 2 2 3 4 5 6 6 6 7 7 8 9 9 2 2 2 2 3 4 5 5 6 6 6 7 7 8 9 9 2 2 2 3 4 5 5 6 6 6 7 7 8 9 9 2 2 2 3 3 4 5 5 6 6 6 7 7 8 9 9 2 2 2 3 3 4 5 5 6 6 6 7 7 8 9 9 2 2 3 3 4 5 5 6 6 6 7 7 8 9 9 2 2 2 3 3 4 5 5 6 6 6 7 7 8 9 9 2 2 2 3 3 4 5 5 6 6 6 7 7 8 8 9 9 9 3 3 4 5 5 6 6 6 7 7 7 8 8 9 9 3 3 3 4 4 5 5 6 6 6 6 7 7 7 8 8 9 9 6 6 6 6 6 7 7 7 8 8 9 9 6 6 6 6 6 7 7 7 8 8 9 9 6 6 6 6 6 7 7 7 8 8 8 9 9 6 6 6 6 6 6 6 7 7 7 8 8 8 9 9 6 6 6 6 6 6 7 7 7 7 7 8 8 8 9 9 6 6 6 6 6 6 6 6 6 6 6 7 7 7 7 8 8 8 8 8 8 8 8 8 8 8 8 8	264/10-11         TOTAL         321-31-8754 Evalu         93/10-11         96/10-11         104/10-11         105/10-11         105/10-11         107/10-11         112/10-11         115/10-11         126/10-11         131/10-11         148/10-11         152/10-11         168/10-11         172/10-11         175/10-11         181/10-11         198/10-11         210/10-11         210/10-11         219/10-11         222/10-11         225/10-11         234/10-11         234/10-11         234/10-11         241/10-11         244/10-11         244/10-11         248/10-11         248/10-11         259/10-11         260/10-11		6435         0       122286         icide 'Samarth         4000         4000         3800         5190         1800         6870         4400         3800         5190         1800         6870         4400         8398         3900         3615         4000         8398         3500         13705         600         600         2508         2508	' against o 2000 520 2500 8500 11172 17900 316 316 1561 1561 1886 1886 0 1335 0 4500	20llar ro	t of pinea							64 1679 40 20 21 24 89 33 55 50 40 40 40 40 40 40 40 40 40 4
42 1 2 3 4 5 6 7 8 9 0 1 2 3 4 5 6 7 8 9 0 1 2 3 4 5 6 7 8 9 0 1 2 3 4 5 6 7 8 9 0 1 2 3 4 5 6 7 8 9 0 1 2 3 4 5 6 7 8 9 0 1 2 3 4 5 6 7 8 9 0 1 2 3 4 5 6 6 7 8 9 0 1 2 3 4 5 6 6 7 8 9 0 1 2 3 4 5 6 6 7 7 8 9 0 1 2 2 3 4 5 6 6 7 7 8 9 9 0 1 1 2 2 3 4 5 6 6 7 7 8 9 9 0 1 1 2 2 3 4 5 6 6 7 7 8 9 9 0 1 1 2 2 3 4 5 6 6 7 7 8 9 9 0 1 1 2 2 3 4 5 6 6 7 7 8 9 9 0 1 1 2 2 3 4 5 6 6 7 7 8 9 9 0 0 1 1 2 2 3 4 5 6 6 7 7 8 9 9 0 0 1 1 2 2 3 3 4 5 5 6 6 7 7 8 9 9 0 0 1 1 2 2 3 3 4 5 5 6 6 7 7 8 9 9 0 0 1 1 7 7 7 8 9 9 0 0 1 1 7 7 7 8 9 9 0 0 1 7 7 7 8 9 9 0 0 1 7 7 7 8 9 9 0 0 1 7 7 7 7 8 9 9 0 0 1 7 7 7 7 7 7 8 9 9 0 0 1 7 7 7 7 8 9 9 0 0 1 7 7 7 7 8 8 9 9 0 0 1 7 7 7 7 7 7 7 7 7 7 7 7 7	264/10-11         TOTAL         321-31-8754 Evalu         93/10-11         96/10-11         104/10-11         105/10-11         105/10-11         107/10-11         112/10-11         115/10-11         126/10-11         131/10-11         148/10-11         152/10-11         169/10-11         172/10-11         175/10-11         181/10-11         198/10-11         198/10-11         210/10-11         210/10-11         221/10-11         222/10-11         226/10-11         234/10-11         236/10-11         237/10-11         241/10-11         243/10-11         243/10-11         244/10-11         248/10-11         259/10-11         260/10-11         259/10-11	ation of fungi         ation       of fungi         ation       ation         ation	6435         0       122286         icide 'Samarth         4000         3800         5190         1800         6870         4600         4470         3800         3800         3800         3800         3800         3800         3800         3800         4000         3900         3615         4000         8398         3500         13705         600         600         2508	' against o 2000 520 2500 8500 111172 17900 316 316 1561 1561 1886 1886 1886 0	collar ro	t of pinea				5000	5300		6 1679 44 22 8 8 33 5 5 4 4 4 4 111 179 33 3 3 3 3 3 13 13 13 13 13
42 1 2 3 4 5 6 7 8 9 0 1 2 3 4 5 6 7 8 9 0 1 2 3 4 5 6 7 8 9 0 1 2 2 3 4 5 6 7 8 9 0 1 2 2 3 4 5 6 7 8 9 0 2 2 3 4 5 6 7 8 9 0 1 2 2 3 4 5 6 7 8 9 0 2 2 3 4 5 6 7 8 9 0 2 2 3 4 5 6 7 8 9 0 2 2 2 3 4 5 6 7 7 8 9 9 0 2 2 2 3 4 5 6 7 7 8 9 9 2 2 2 3 4 5 6 6 7 7 8 9 9 2 2 2 2 3 3 4 5 5 6 6 7 7 8 9 9 2 2 2 3 3 4 5 5 6 6 7 7 8 9 9 2 2 2 3 3 4 5 5 6 6 7 7 8 9 9 2 2 3 3 4 5 5 6 6 7 7 8 9 9 2 2 3 3 3 4 5 5 6 6 7 7 8 9 9 2 2 3 3 3 4 5 5 6 6 7 7 8 9 8 9 8 9 8 8 9 8 8 9 8 8 8 9 8 8 8 9 8 8 8 9 8 8 8 8 8 8 8 8 8 8 8 9 8 8 8 8 8 8 8 8 8 8 8 8 8	264/10-11         TOTAL         321-31-8754 Evalu         93/10-11         96/10-11         104/10-11         105/10-11         105/10-11         107/10-11         112/10-11         115/10-11         126/10-11         131/10-11         148/10-11         152/10-11         168/10-11         172/10-11         175/10-11         181/10-11         198/10-11         210/10-11         210/10-11         219/10-11         222/10-11         225/10-11         234/10-11         234/10-11         234/10-11         241/10-11         244/10-11         244/10-11         248/10-11         248/10-11         259/10-11         260/10-11	ation of fungi         ation       of fungi         ation       ation         ation	6435         0       122286         icide 'Samarth         4000         4000         3800         5190         1800         6870         4400         3800         5190         1800         6870         4400         8398         3900         3615         4000         8398         3500         13705         600         600         2508         2508	' against o 2000 520 2500 8500 11172 17900 316 316 1561 1561 1886 1886 0 1335 0 4500	20llar ro	t of pinea	Image: Control of the sector of the secto						64 1679 40 20 20 20 20 20 20 20 20 20 20 20 20 20